
Sunday, January 11, 2015

SUNDAY Presidential Polls 2015







COLOMBO DISTRICT

Colombo-North								
		2010						
VOTES	%	NAME	VOTES	%				
51,537	75.07%	Sarath Fonseka	42,896	69.51%				
16,423	23.92%	Mahinda Rajapaksha	17,605	28.53%				
1,146	1.64%	Rejected Votes	1,022	1.63%				
69,795	77.75%	Total Polled	62,737	65.77%				
89,771		Regis.Electors	95,385					
	VOTES 51,537 16,423 1,146 69,795	VOTES % 51,537 75.07% 16,423 23.92% 1,146 1.64% 69,795 77.75%	2010 VOTES % NAME 51,537 75.07% Sarath Fonseka 16,423 23.92% Mahinda Rajapaksha 1,146 1.64% Rejected Votes 69,795 77.75% Total Polled	2010 VOTES % NAME VOTES 51,537 75.07% Sarath Fonseka 42,896 16,423 23.92% Mahinda Rajapaksha 17,605 1,146 1.64% Rejected Votes 1,022 69,795 77.75% Total Polled 62,737				

Colombo-Central								
		2010						
VOTES	%	NAME	VOTES	%				
82,495	81.28%	Sarath Fonseka	73,152	75.55%				
17,779	17.52%	Mahinda Rajapaksha	21,824	22.54%				
1,237	1.2%	Rejected Votes	1,320	1.34%				
102,734	78.14%	Total Polled	98,146	70.19%				
131,482		Regis.Electors	139,822					
	82,495 17,779 1,237 102,734	VOTES % 82,495 81.28% 17,779 17.52% 1,237 1.2% 102,734 78.14%	2010 VOTES % NAME 82,495 81.28% Sarath Fonseka 17,779 17.52% Mahinda Rajapaksha 1,237 1.2% Rejected Votes 102,734 78.14% Total Polled	2010 VOTES % NAME VOTES 82,495 81.28% Sarath Fonseka 73,152 17,779 17.52% Mahinda Rajapaksha 21,824 1,237 1.2% Rejected Votes 1,320 102,734 78.14% Total Polled 98,146				

Borella								
2015			2010					
CANDIDATE NAME	VOTES	%	CANDIDATE NAME	VOTES	%			
Maithripala Sirisena	31,469	66.97%	Sarath Fonseka	23,636	57.46%			
Mahinda Rajapaksha	15,148	32.24%	Mahinda Rajapaksha	16,909	41.11%			
Rejected Votes	547	1.15%	Rejected Votes	1,022	1.30%			
Total Polled	47,537	79.08%	Total Polled	41,675	70.93%			
Regis.Electors	60,109		Regis.Electors	58,757				

Colombo-East								
2015			2010					
CANDIDATE NAME	VOTES	%	CANDIDATE NAME	VOTES	%			
Maithripala Sirisena	35,167	67.45%	Sarath Fonseka	28,334	58.67%			
Mahinda Rajapaksha	16,601	31.84%	Mahinda Rajapaksha	19,107	39.56%			
Rejected Votes	668	1.27%	Rejected Votes	699	1.43%			
Total Polled	52,805	78.88%	Total Polled	48,994	71.38%			
Regis.Electors	66,941		Regis.Electors	68,643				

Colombo-West								
2015			2010					
CANDIDATE NAME	VOTES	%	CANDIDATE NAME	VOTES	%			
Maithripala Sirisena	23,915	78.99%	Sarath Fonseka	19,211	73.80%			
Mahinda Rajapaksha	6,164	20.36%	Mahinda Rajapaksha	6,350	24.39%			
Rejected Votes	325	1.06%	Rejected Votes	444	1.68%			
Total Polled	30,600	75.35%	Total Polled	26,474	68.02%			
Regis.Electors	40,609		Regis.Electors	38,921				

Dehiwala								
2015			2010					
CANDIDATE NAME	VOTES	%	CANDIDATE NAME	VOTES	%			
Maithripala Sirisena	30,955	65.63%	Sarath Fonseka	24,441	55.07%			
Mahinda Rajapaksha	15,932	33.78%	Mahinda Rajapaksha	19,457	43.84%			
Rejected Votes	599	1.25%	Rejected Votes	465	1.04%			
Total Polled	47,768	79.86%	Total Polled	44,848	73.29%			
Regis.Electors	59,812		Regis.Electors	61,194				

Ratmalana								
2015			2010					
NAME	VOTES	%	NAME	VOTES	%			
Maithripala Sirisena	29,554	55.76%	Sarath Fonseka	22,589	45.80%			
Mahinda Rajapaksha	23,144	43.66%	Mahinda Rajapaksha	26,215	53.16%			
Rejected Votes	680	1.27%	Rejected Votes	512	1.03%			
Total Polled	53,684	80.37%	Total Polled	49,828	74.79%			
Regis.Electors	66,793		Regis.Electors	66,622				

Kolonnawa								
2015			2010					
NAME	VOTES	%	NAME	VOTES	%			
Maithripala Sirisena	56,835	58.39%	Sarath Fonseka	39,497	45.67%			
Mahinda Rajapaksha	39,767	40.86%	Mahinda Rajapaksha	46,002	53.19%			
Rejected Votes	1275	1.29%	Rejected Votes	893	1.02%			
Total Polled	98,611	81.76%	Total Polled	87,379	77.76%			
Regis.Electors	120,617		Regis.Electors	112,363				

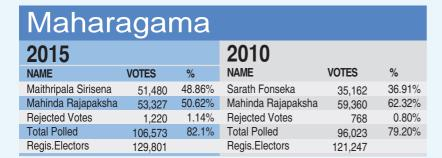
Kotte					
2015			2010		
NAME	VOTES	%	NAME	VOTES	%
Maithripala Sirisena	34,614	58.09%	Sarath Fonseka	26,129	46.81%
Mahinda Rajapaksha	24,663	41.39%	Mahinda Rajapaksha	29,125	62.24%
Rejected Votes	703	1.17%	Rejected Votes	557	0.99%
Total Polled	60,291	80.46%	Total Polled	56,382	77.23%
Regis.Electors	74,934		Regis.Electors	73,009	

Kaduwela									
2015			2010						
NAME	VOTES	%	NAME	VOTES	%				
Maithripala Sirisena	68,886	48.98%	Sarath Fonseka	45,082	62.24%				
Mahinda Rajapaksha	70,970	50.46%	Mahinda Rajapaksha	76,103	36.87%				
Rejected Votes	1,534	1.08%	Rejected Votes	850	0.69%				
Total Polled	142,176	82.01%	Total Polled	123,126	77.57%				
Regis.Electors	173,355		Regis.Electors	158,736					

Avissawella									
2015			2010						
NAME	VOTES	%	NAME	VOTES	%				
Maithripala Sirisena	42,728	45.03%	Sarath Fonseka	28,875	34.49%				
Mahinda Rajapaksha	51,351	54.12%	Mahinda Rajapaksha	53,664	64.09%				
Rejected Votes	1,032	1.08%	Rejected Votes	689	0.82%				
Total Polled	95,912	81.65%	Total Polled	84,421	78.07%				
Regis.Electors	117,472		Regis.Electors	108,138					

Homagama									
2015			2010						
NAME	VOTES	%	NAME	VOTES	%				
Maithripala Sirisena	63,563	44.84%	Sarath Fonseka	39,414	32.50%				
Mahinda Rajapaksha	77,415	54.61%	Mahinda Rajapaksha	80,799	66.62%				
Rejected Votes	1,481	1.03%	Rejected Votes	770	0.63%				
Total Polled	143,243	81.9%	Total Polled	122,049	78.38%				
Regis.Electors	174,909		Regis.Electors	155,720					





Kesbewa								
2015			2010					
NAME	VOTES	%	NAME	VOTES	%			
Maithripala Sirisena	61,116	44.94%	Sarath Fonseka	40,474	34.01%			
Mahinda Rajapaksha	74,189	54.56%	Mahinda Rajapaksha	77,474	65.10%			
Rejected Votes	1,393	1.01%	Rejected Votes	803	0.67%			
Total Polled	137,376	83.37%	Total Polled	119,809	80.57%			
Regis.Electors	164,774		Regis.Electors	148,696				

Moratuwa									
2015			2010						
CANDIDATE NAME	VOTES	%	CANDIDATE NAME	VOTES	%				
Maithripala Sirisena	48,599	50.63%	Sarath Fonseka	37,233	41.03%				
Mahinda Rajapaksha	46,885	48.85%	Mahinda Rajapaksha	52,627	57.99%				
Rejected Votes	958	0.99%	Rejected Votes	745	0.81%				
Total Polled	96,939	84.13%	Total Polled	91,497	79.84%				
Regis.Electors	115,219		Regis.Electors	114,601					

GAMPAHA DISTRICT

Wattala									
2015			2010						
CANDIDATE NAME	VOTES	%	CANDIDATE NAME	VOTES	%				
Maithripala Sirisena	56,541	59.32%	Sarath Fonseka	38,789	49.00%				
Mahinda Rajapaksha	38,001	39.87%	Mahinda Rajapaksha	39,316	49.67%				
Rejected Votes	1,332	1.38%	Rejected Votes	830	1.04%				
Total Polled	96,643	80.22%	Total Polled	79,990	76.99%				
Regis.Electors	120,471		Regis.Electors	103,893					

Negombo									
2015			2010						
CANDIDATE NAME	VOTES	%	CANDIDATE NAME	VOTES	%				
Maithripala Sirisena	53,331	67.1%	Sarath Fonseka	36,669	52.59%				
Mahinda Rajapaksha	25,432	32.0%	Mahinda Rajapaksha	32,125	46.08%				
Rejected Votes	871	1.08%	Rejected Votes	650	0.92%				
Total Polled	80,353	75.65%	Total Polled	70,373	73.28%				
Regis.Electors	106,213		Regis.Electors	96,028					

Katana								
2015			2010					
NAME	VOTES	%	NAME	VOTES	%			
Maithripala Sirisena	58,507	51.49%	Sarath Fonseka	38,605	38.92%			
Mahinda Rajapaksha	54,355	47.83%	Mahinda Rajapaksha	59,558	60.04%			
Rejected Votes	1 ,505	1.31%	Rejected Votes	767	0.77%			
Total Polled	115,140	80.02%	Total Polled	99,964	78.45%			
Regis.Electors	143,885		Regis.Electors	127,421				

Divulapitiya								
2015			2010					
NAME	VOTES	%	NAME	VOTES	%			
Maithripala Sirisena	40,112	46.33%	Sarath Fonseka	28,518	36.74%			
Mahinda Rajapaksha	45,813	52.91%	Mahinda Rajapaksha	48,149	62.03%			
Rejected Votes	701	0.8%	Rejected Votes	476	0.61%			
Total Polled	87,284	80.42%	Total Polled	78,100	78.30%			
Regis.Electors	108,529		Regis.Electors	99,742				

Mirigama									
2015			2010						
NAME	VOTES	%	NAME	VOTES	%				
Maithripala Sirisena	45,202	46.53%	Sarath Fonseka	30,169	35.11%				
Mahinda Rajapaksha	51244	52.75%	Mahinda Rajapaksha	54,697	63.65%				
Rejected Votes	880	0.9%	Rejected Votes	719	0.83%				
Total Polled	98,027	78.62%	Total Polled	86,652	75.64%				
Regis.Electors	124,679		Regis.Electors	114,566					

Minuwangoda								
2015			2010					
NAME	VOTES	%	NAME	VOTES	%			
Maithripala Sirisena	51,581	48.09%	Sarath Fonseka	33,057	35.01%			
Mahinda Rajapaksha	54,929	51.21%	Mahinda Rajapaksha	60,318	63.87%			
Rejected Votes	986	0.91%	Rejected Votes	618	0.65%			
Total Polled	108,256	81.41%	Total Polled	95,053	78.65%			
Regis.Electors	132,981		Regis.Electors	120,860				

Attanagalla									
2015			2010						
NAME	VOTES	%	NAME	VOTES	%				
Maithripala Sirisena	50,380	47.56%	Sarath Fonseka	30,110	32.55%				
Mahinda Rajapaksha	54,777	51.71%	Mahinda Rajapaksha	61,337	66.30%				
Rejected Votes	1,024	0.96%	Rejected Votes	645	0.69%				
Total Polled	106,955	80.4%	Total Polled	93,160	77.06%				
Regis.Electors	133,023		Regis.Electors	120,900					

Gampaha									
2015			2010						
NAME	VOTES	%	NAME	VOTES	%				
Maithripala Sirisena	53,922	45.48%	Sarath Fonseka	32,262	30.75%				
Mahinda Rajapaksha	63,962	53.95%	Mahinda Rajapaksha	71,811	68.44%				
Rejected Votes	1,222	1.02%	Rejected Votes	682	0.65%				
Total Polled	119,786	81.33%	Total Polled	105,609	79.05%				
Regis.Electors	147,280		Regis.Electors	133,606					

Ja-Ela					
2015			2010		
NAME	VOTES	%	NAME	VOTES	%
Maithripala Sirisena	58,669	52.01%	Sarath Fonseka	39,701	40.81%
Mahinda Rajapaksha	53,481	47.41%	Mahinda Rajapaksha	56,726	58.31%
Rejected Votes	1,584	1.38%	Rejected Votes	692	0.71%
Total Polled	114,381	79.52%	Total Polled	97,971	76.65%
Regis.Electors	143,843		Regis.Electors	127,821	





Mahara									
2015			2010						
NAME	VOTES	%	NAME	VOTES	%				
Maithripala Sirisena	55,334	45.97%	Sarath Fonseka	34,807	33.18%				
Mahinda Rajapaksha	64,314	53.43%	Mahinda Rajapaksha	69,085	65.85%				
Rejected Votes	1,154	0.95%	Rejected Votes	629	0.60%				
Total Polled	121,535	81.32%	Total Polled	105,534	78.42%				
Regis.Electors	149,453		Regis.Electors	134,581					

Dompe)				
2015			2010		
CANDIDATE NAME	VOTES	%	CANDIDATE NAME	VOTES	%
Maithripala Sirisena	38,491	41.00%	Sarath Fonseka	23,619	29.04%
Mahinda Rajapaksha	54,714	58.29%	Mahinda Rajapaksha	56,758	69.79%
Rejected Votes	878	0.93%	Rejected Votes	484	0.59%
Total Polled	94,749	82.14%	Total Polled	81,808	78.54%
Regis.Electors	115,356		Regis.Electors	104,155	
Total Polled	94,749		Total Polled	81,808	

Biyagama									
2015			2010						
CANDIDATE NAME	VOTES	%	CANDIDATE NAME	VOTES	%				
Maithripala Sirisena	48,667	48.94%	Sarath Fonseka	31,762	37.54%				
Mahinda Rajapaksha	50,173	50.46%	Mahinda Rajapaksha	52,066	61.54%				
Rejected Votes	997	0.99%	Rejected Votes	629	0.74%				
Total Polled	100,430	82.52%	Total Polled	85,240	79.08%				
Regis.Electors	121,702		Regis.Electors	107,786					

Kelaniya									
2015			2010						
CANDIDATE NAME	VOTES	%	CANDIDATE NAME	VOTES	%				
Maithripala Sirisena	37,884	53.16%	Sarath Fonseka	26,740	42.00%				
Mahinda Rajapaksha	32,856	46.11%	Mahinda Rajapaksha	36,242	56.92%				
Rejected Votes	859	1.19%	Rejected Votes	584	0.91%				
Total Polled	72,119	80.02%	Total Polled	64,255	77.32%				
Regis.Electors	90,122		Regis.Electors	83,105					

KALUTARA DISTRICT

Panadura									
2015			2010						
NAME	VOTES	%	NAME	VOTES	%				
Maithripala Sirisena	46,820	50.15%	Sarath Fonseka	31,319	37.76%				
Mahinda Rajapaksha	45,908	49.18%	Mahinda Rajapaksha	50,772	61.21%				
Rejected Votes	1,152	1.22%	Rejected Votes	553	0.66%				
Total Polled	94,507	82.3%	Total Polled	83,500	79.10%				
Regis.Electors	114,828		Regis.Electors	105,569					
Total Polled	94,507		Total Polled	83,500					

Bandaragama									
2015			2010		00.070/				
NAME	VOTES	%	NAME	VOTES	33.67% 65.03%				
Maithripala Sirisena	48,469	43.81%	Sarath Fonseka	32,290	0.58%				
Mahinda Rajapaksha	61,199	55.32%	Mahinda Rajapaksha	62,363	81.09%				
Rejected Votes	999	0.89%	Rejected Votes	558					
Total Polled	111,627	83.37%	Total Polled	96,450					
Regis.Electors	133,887		Regis.Electors	118,942					

Horana								
2015			2010					
NAME	VOTES	%	NAME	VOTES	%			
Maithripala Sirisena	42,065	41.85%	Sarath Fonseka	27,818	32.21%			
Mahinda Rajapaksha	57,633	57.34%	Mahinda Rajapaksha	57,292	66.34%			
Rejected Votes	952	0.94%	Rejected Votes	666	0.77%			
Total Polled	101,469	82.82%	Total Polled	87,032	80.01%			
Regis.Electors	122,511		Regis.Electors	108,781				

Bulathsinhala									
2015			2010						
NAME	VOTES	%	NAME	VOTES	%				
Maithripala Sirisena	28,341	42.66%	Sarath Fonseka	19,073	32.63%				
Mahinda Rajapaksha	37,311	56.17%	Mahinda Rajapaksha	38,018	65.04%				
Rejected Votes	716	1.07%	Rejected Votes	423	0.72%				
Total Polled	67,147	81.76%	Total Polled	58,879	78.51%				
Regis.Electors	82,123		Regis.Electors	74,991					

Matugama									
2015			2010						
NAME	VOTES	%	NAME	VOTES	%				
Maithripala Sirisena	38,668	45.17%	Sarath Fonseka	26,016	34.47%				
Mahinda Rajapaksha	45,984	53.72%	Mahinda Rajapaksha	47,988	63.58%				
Rejected Votes	1,063	1.23%	Rejected Votes	564	0.74%				
Total Polled	86,660	79.51%	Total Polled	76,046	76.25%				
Regis.Electors	108,996		Regis.Electors	99,737					

Kalutara									
2015			2010						
NAME	VOTES	%	NAME	VOTES	%				
Maithripala Sirisena	44,804	47.49%	Sarath Fonseka	29,719	36.21%				
Mahinda Rajapaksha	48,851	51.78%	Mahinda Rajapaksha	51,330	62.53%				
Rejected Votes	905	0.95%	Rejected Votes	581	0.70%				
Total Polled	95,247	80.77%	Total Polled	82,666	77.35%				
Regis.Electors	117,931		Regis.Electors	106,878					

Beruwala									
2015			2010						
NAME	VOTES	%	NAME	VOTES	%				
Maithripala Sirisena	53,280	56.96%	Sarath Fonseka	35,678	44.29%				
Mahinda Rajapaksha	39,424	42.15%	Mahinda Rajapaksha	43,787	54.35%				
Rejected Votes	951	1.01%	Rejected Votes	523	0.65%				
Total Polled	94,491	80.74%	Total Polled	81,081	77.69%				
Regis.Electors	117,033		Regis.Electors	104,363					
				·					

Agalawatta									
2015			2010						
NAME	VOTES	%	NAME	VOTES	%				
Maithripala Sirisena	33,995	42.67%	Sarath Fonseka	23,717	32.70%				
Mahinda Rajapaksha	44,750	56.17%	Mahinda Rajapaksha	47,317	65.24%				
Rejected Votes	1002	1.24%	Rejected Votes	486	0.67%				
Total Polled	80,676	80.64%	Total Polled	73,009	77.69%				
Regis.Electors	100,040		Regis.Electors	93,972					





KANDY DISTRICT

Harispattuwa									
2015			2010						
CANDIDATE NAME	VOTES	%	CANDIDATE NAME	VOTES	%				
Maithripala Sirisena	71,533	57.69%	Sarath Fonseka	51,406	46.85%				
Mahinda Rajapaksha	51,156	41.26%	Mahinda Rajapaksha	56,508	51.50%				
Rejected Votes	1,356	1.08%	Rejected Votes	1,161	1.05%				
Total Polled	125,354	79.61%	Total Polled	110,875	75.18%				
Regis.Electors	157,463		Regis.Electors	147,475					

Galage	dar	a			
2015			2010		
CANDIDATE NAME	VOTES	%	CANDIDATE NAME	VOTES	%
Maithripala Sirisena	19,818	47.39%	Sarath Fonseka	15,338	39.49%
Mahinda Rajapaksha	21,466	51.34%	Mahinda Rajapaksha	22,703	58.46%
Rejected Votes	390	0.92%	Rejected Votes	300	0.77%
Total Polled	42,205	77.85%	Total Polled	39,136	74.47%
Regis.Electors	54,214		Regis.Electors	52,553	

Patha-Dumbara									
2015			2010						
CANDIDATE NAME	VOTES	%	CANDIDATE NAME	VOTES	%				
Maithripala Sirisena	37,840	57.79%	Sarath Fonseka	27,692	47.99%				
Mahinda Rajapaksha	26,762	40.87%	Mahinda Rajapaksha	28,628	49.61%				
Rejected Votes	1,023	1.54%	Rejected Votes	838	1.43%				
Total Polled	66,503	77.9%	Total Polled	58,541	74.40%				
Regis.Electors	85,375		Regis.Electors	78,688					

Uda-Dumbara									
2015			2010						
NAME	VOTES	%	NAME	VOTES	%				
Maithripala Sirisena	18,472	39.37%	Sarath Fonseka	13,220	31.77%				
Mahinda Rajapaksha	27,722	59.09%	Mahinda Rajapaksha	27,179	65.31%				
Rejected Votes	479	1.01%	Rejected Votes	397	0.95%				
Total Polled	47,396	80.83%	Total Polled	42,010	75.52%				
Regis.Electors	58,637		Regis.Electors	55,629					

Teldeniya									
2015			2010						
NAME	VOTES	%	NAME	VOTES	%				
Maithripala Sirisena	18,624	49.83%	Sarath Fonseka	13,957	41.20%				
Mahinda Rajapaksha	18,150	48.56%	Mahinda Rajapaksha	19,009	56.11%				
Rejected Votes	517	1.36%	Rejected Votes	509	1.48%				
Total Polled	37,894	79.47%	Total Polled	34,385	76.17%				
Regis.Electors	47,685		Regis.Electors	45,144					

Kundasale								
2015			2010					
NAME	VOTES	%	NAME	VOTES	%			
Maithripala Sirisena	41,238	55.06%	Sarath Fonseka	27,852	42.81%			
Mahinda Rajapaksha	32,930	43.97%	Mahinda Rajapaksha	36,212	55.66%			
Rejected Votes	794	1.05%	Rejected Votes	656	1.00%			
Total Polled	75,684	79.78%	Total Polled	65,716	76.54%			
Regis.Electors	94,870		Regis.Electors	85,857				

Hewaheta								
2015			2010					
NAME	VOTES	%	NAME	VOTES	%			
Maithripala Sirisena	28,049	52.84%	Sarath Fonseka	21,791	45.66%			
Mahinda Rajapaksha	24,167	45.53%	Mahinda Rajapaksha	24,601	51.55%			
Rejected Votes	673	1.25%	Rejected Votes	674	1.39%			
Total Polled	53,752	77.63%	Total Polled	48,395	74.25%			
Regis.Electors	69,243		Regis.Electors	65,176				

Senkadagala									
2015			2010						
NAME	VOTES	%	NAME	VOTES	%				
Maithripala Sirisena	36,127	57.59%	Sarath Fonseka	25,243	46.44%				
Mahinda Rajapaksha	26,062	41.54%	Mahinda Rajapaksha	28,444	52.33%				
Rejected Votes	834	1.31%	Rejected Votes	534	0.97%				
Total Polled	63,569	78.34%	Total Polled	54,890	75.29%				
Regis.Electors	81,149		Regis.Electors	72,906					

Mahanuwara									
2015			2010						
NAME	VOTES	%	NAME	VOTES	%				
Maithripala Sirisena	20,316	66.14%	Sarath Fonseka	15,358	56.30%				
Mahinda Rajapaksha	10,200	33.21%	Mahinda Rajapaksha	11,636	42.66%				
Rejected Votes	401	1.29%	Rejected Votes	268	0.97%				
Total Polled	31,116	77.75%	Total Polled	27,545	74.57%				
Regis.Electors	40,020		Regis.Electors	36,938					

Yatinuwara									
2015			2010						
NAME	VOTES	%	NAME	VOTES	%				
Maithripala Sirisena	32,298	51.19%	Sarath Fonseka	23,290	40.24%				
Mahinda Rajapaksha	30,194	47.86%	Mahinda Rajapaksha	33,664	58.16%				
Rejected Votes	748	1.17%	Rejected Votes	506	0.87%				
Total Polled	63,837	79.38%	Total Polled	58,387	75.83%				
Regis.Electors	80,420		Regis.Electors	76,996					

Udunuwara									
2015			2010						
NAME	VOTES	%	NAME	VOTES	%				
Maithripala Sirisena	38,018	58.71%	Sarath Fonseka	27,123	47.21%				
Mahinda Rajapaksha	25,984	40.13%	Mahinda Rajapaksha	29,235	50.88%				
Rejected Votes	763	1.16%	Rejected Votes	631	1.09%				
Total Polled	65,517	79.61%	Total Polled	58,085	75.62%				
Regis.Electors	82,298		Regis.Electors	76,812					

Gampola									
2015			2010						
CANDIDATE NAME	VOTES	%	CANDIDATE NAME	VOTES	%				
Maithripala Sirisena	45,328	56.81%	Sarath Fonseka	32,090	48.14%				
Mahinda Rajapaksha	33,293	41.73%	Mahinda Rajapaksha	33,078	49.62%				
Rejected Votes	1020	1.26%	Rejected Votes	857	1.27%				
Total Polled	80,805	79.05%	Total Polled	67,514	74.07%				
Regis.Electors	102,219		Regis.Electors	91,146					





Nawalapitiya										
2015			2010							
CANDIDATE NAME	VOTES	%	CANDIDATE NAME	VOTES	%					
Maithripala Sirisena	40,233	54.25%	Sarath Fonseka	25,107	40.29%					
Mahinda Rajapaksha	32,619	43.98%	Mahinda Rajapaksha	35,555	57.05%					
Rejected Votes	1,393	1.84%	Rejected Votes	1,069	1.69%					
Total Polled	75,555	79.06%	Total Polled	63,389	74.46%					
Regis.Electors	95,567		Regis.Electors	85,136						

MATALE DISTRICT

Dambulla										
2015			2010							
CANDIDATE NAME	VOTES	%	CANDIDATE NAME	VOTES	%					
Maithripala Sirisena	42,652	42.03%	Sarath Fonseka	28,171	32.03%					
Mahinda Rajapaksha	57,657	56.82%	Mahinda Rajapaksha	58,016	65.97%					
Rejected Votes	1,074	1.05%	Rejected Votes	778	0.88%					
Total Polled	102,546	77.79%	Total Polled	88,727	74.28%					
Regis.Electors	131,831		Regis.Electors	119,453						

Laggala									
2015			2010						
NAME	VOTES	%	NAME	VOTES	%				
Maithripala Sirisena	21,511	38.29%	Sarath Fonseka	16,300	33.40%				
Mahinda Rajapaksha	33,821	60.2%	Mahinda Rajapaksha	31,277	64.09%				
Rejected Votes	581	1.02%	Rejected Votes	361	0.73%				
Total Polled	56,759	80.71%	Total Polled	49,159	75.98%				
Regis.Electors	70,323		Regis.Electors	64,696					

Matale										
2015			2010							
NAME	VOTES	%	NAME	VOTES	%					
Maithripala Sirisena	36,052	56.65%	Sarath Fonseka	26,013	47.86%					
Mahinda Rajapaksha	26,684	41.93%	Mahinda Rajapaksha	26,996	49.67%					
Rejected Votes	773	1.2%	Rejected Votes	650	1.18%					
Total Polled	64,410	76.47%	Total Polled	54,997	73.18%					
Regis.Electors	84,225		Regis.Electors	75,154						
NAME Maithripala Sirisena Mahinda Rajapaksha Rejected Votes Total Polled	36,052 26,684 773 64,410	56.65% 41.93% 1.2%	NAME Sarath Fonseka Mahinda Rajapaksha Rejected Votes Total Polled	26,013 26,996 650 54,997	47.86% 49.67% 1.18%					

Rattota										
2015			2010							
NAME	VOTES	%	NAME	VOTES	%					
Maithripala Sirisena	37,319	52.7%	Sarath Fonseka	25,991	43.04%					
Mahinda Rajapaksha	32,235	45.52%	Mahinda Rajapaksha	32,818	54.35%					
Rejected Votes	1,079	1.5%	Rejected Votes	760	1.24%					
Total Polled Regis.Electors	71,891 93,296	77.06%	Total Polled Regis.Electors	61,148 83,381	73.34%					

NUWARA-ELIYA DISTRICT

Nuwara-Eliya - Maskeliya									
2015			2010	2010					
NAME	VOTES	%	NAME	VOTES	%				
Maithripala Sirisena	171,578	73.01%	Sarath Fonseka	112,866	61.30%				
Mahinda Rajapaksha	57,718	24.56%	Mahinda Rajapaksha	62,604	34.00%				
Rejected Votes	3,939	1.65%	Rejected Votes	3,693	1.97%				
Total Polled	238,935	78.9%	Total Polled	187,821	76.02%				
Regis.Electors	302,836		Regis.Electors	247,069					

Kotmale									
2015			2010						
NAME	VOTES	%	NAME	VOTES	%				
Maithripala Sirisena	36,343	59.48%	Sarath Fonseka	26,727	50.84%				
Mahinda Rajapaksha	23,821	38.99%	Mahinda Rajapaksha	24,120	45.88%				
Rejected Votes	1,018	1.64%	Rejected Votes	1,057	1.97%				
Total Polled	62,117	79.57%	Total Polled	53,627	75.82%				
Regis.Electors	78,068		Regis.Electors	70,730					

Hanguranketa										
2015			2010							
NAME	VOTES	%	NAME	VOTES	%					
Maithripala Sirisena	25,645	47.53%	Sarath Fonseka	23,290	34.69%					
Mahinda Rajapaksha	27,389	50.76%	Mahinda Rajapaksha	33,664	61.43%					
Rejected Votes	1,064	1.93%	Rejected Votes	506	1.55%					
Total Polled	55,020	77.44%	Total Polled	58,387	73.10%					
Regis.Electors	71,053		Regis.Electors	76,996						

Walapane									
2015			2010						
NAME	VOTES	%	NAME	VOTES	%				
Maithripala Sirisena	32,340	50.59%	Sarath Fonseka	21,474	40.52%				
Mahinda Rajapaksha	30,354	47.48%	Mahinda Rajapaksha	29,618	55.89%				
Rejected Votes	1,052	1.62%	Rejected Votes	875	1.62%				
Total Polled	64,976	79.05%	Total Polled	53,869	73.42%				
Regis.Electors	82,193		Regis.Electors	73,369					

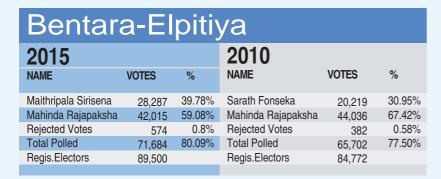
GALLE DISTRICT

Balapitiya										
2015			2010							
CANDIDATE NAME	VOTES	%	CANDIDATE NAME	VOTES	%					
Maithripala Sirisena	16,196	40.66%	Sarath Fonseka	12,198	33.51%					
Mahinda Rajapaksha	23,283	58.45%	Mahinda Rajapaksha	23,634	64.93%					
Rejected Votes	388	0.96%	Rejected Votes	241	0.66%					
Total Polled	40,219	76.1%	Total Polled	36,642	73.12%					
Regis.Electors	52,852		Regis.Electors	50,109						

Ambalangoda										
2015			2010	2010						
CANDIDATE NAME	VOTES	%	CANDIDATE NAME	VOTES	%					
Maithripala Sirisena	26,187	43.93%	Sarath Fonseka	19,191	35.98%					
Mahinda Rajapaksha	32,871	55.15%	Mahinda Rajapaksha	33,488	62.79%					
Rejected Votes	635	1.05%	Rejected Votes	320	0.60%					
Total Polled	60,239	79.76%	Total Polled	53,654	78.01%					
Regis.Electors	75,524		Regis.Electors	68,780						

Karandeniya										
2015			2010							
CANDIDATE NAME	VOTES	%	CANDIDATE NAME	VOTES	%					
Maithripala Sirisena	19,752	35.65%	Sarath Fonseka	13,420	27.37%					
Mahinda Rajapaksha	34,983	63.13%	Mahinda Rajapaksha	34,809	71.00%					
Rejected Votes	541	0.97%	Rejected Votes	308	0.62%					
Total Polled	55,951	77.1%	Total Polled	49,332	73.60%					
Regis.Electors	72,572		Regis.Electors	67,025						





Hiniduma										
2015			2010							
NAME	VOTES	%	NAME	VOTES	%					
Maithripala Sirisena	34,022	41.27%	Sarath Fonseka	26,061	34.54%					
Mahinda Rajapaksha	47,464	57.58%	Mahinda Rajapaksha	47,987	63.60%					
Rejected Votes	790	0.95%	Rejected Votes	457	0.60%					
Total Polled	83,218	82.59%	Total Polled	75,910	80.55%					
Regis.Electors	100,757		Regis.Electors	94,245						

	Baddegama									
	2015			2010						
	NAME	VOTES	%	NAME	VOTES	%				
	Maithripala Sirisena	32,347	42.19%	Sarath Fonseka	24,446	34.77%				
	Mahinda Rajapaksha	43,369	56.57%	Mahinda Rajapaksha	44,495	63.29%				
	Rejected Votes	941	1.21%	Rejected Votes	489	0.69%				
	Total Polled	77,608	81.15%	Total Polled	70,791	78.83%				
	Regis.Electors	95,641		Regis.Electors	89,805					
ı										

Ratgama									
2015			2010						
NAME	VOTES	%	NAME	VOTES	%				
Maithripala Sirisena	23,038	38.54%	Sarath Fonseka	17,617	31.64%				
Mahinda Rajapaksha	36,209	60.57%	Mahinda Rajapaksha	37,329	67.05%				
Rejected Votes	480	0.8%	Rejected Votes	336	0.60%				
Total Polled	60,263	77.08%	Total Polled	56,008	75.24%				
Regis.Electors	78,182		Regis.Electors	74,442					

Galle					
2015			2010		
NAME	VOTES	%	NAME	VOTES	%
Maithripala Sirisena	39,547	62.58%	Sarath Fonseka	27,625	51.12%
Mahinda Rajapaksha	23,184	36.69%	Mahinda Rajapaksha	25,797	47.74%
Rejected Votes	447	0.7%	Rejected Votes	312	0.57%
Total Polled	63,637	79.86%	Total Polled	54,350	75.93%
Regis.Electors	79,685		Regis.Electors	71,575	

Akmeemana									
2015			2010						
NAME	VOTES	%	NAME	VOTES	%				
Maithripala Sirisena	34,807	46.38%	Sarath Fonseka	24,345	37.15%				
Mahinda Rajapaksha	39,604	52.77%	Mahinda Rajapaksha	40,321	61.53%				
Rejected Votes	738	0.97%	Rejected Votes	371	0.56%				
Total Polled	75,792	80.48%	Total Polled	65,897	77.64%				
Regis.Electors	94,175		Regis.Electors	84,872					

Habaraduwa									
2015			2010						
NAME	VOTES	%	NAME	VOTES	%				
Maithripala Sirisena	25,932	40.14%	Sarath Fonseka	18,606	31.58%				
Mahinda Rajapaksha	38,028	58.86%	Mahinda Rajapaksha	39,435	66.93%				
Rejected Votes	572	0.88%	Rejected Votes	329	0.56%				
Total Polled	65,175	80.68%	Total Polled	59,252	77.77%				
Regis.Electors	80,778		Regis.Electors	76,190					

MATARA DIS	TRICT	
Deniyaya		
2015	2010	

Dernya	yu				
2015			2010		
CANDIDATE NAME	VOTES	%	CANDIDATE NAME	VOTES	%
Maithripala Sirisena	31,716	41.12%	Sarath Fonseka	20,939	31.91%
Mahinda Rajapaksha	44,273	57.39%	Mahinda Rajapaksha	42,999	65.53%
Rejected Votes	990	1.27%	Rejected Votes	624	0.94%
Total Polled	78,128	80.04%	Total Polled	66,237	76.74%
Regis.Electors	97,610		Regis.Electors	86,311	

Hakmana									
2015			2010						
CANDIDATE NAME	VOTES	%	CANDIDATE NAME	VOTES	%				
Maithripala Sirisena	25,164	34.62%	Sarath Fonseka	17,626	27.32%				
Mahinda Rajapaksha	46,635	64.15%	Mahinda Rajapaksha	45,590	70.66%				
Rejected Votes	748	1.02%	Rejected Votes	452	0.70%				
Total Polled	73,443	80.01%	Total Polled	64,974	75.83%				
Regis.Electors	91,791		Regis.Electors	85,686					

Akuressa								
2015			2010					
CANDIDATE NAME	VOTES	%	CANDIDATE NAME	VOTES	%			
Maithripala Sirisena	30,647	41.26%	Sarath Fonseka	21,926	32.47			
Mahinda Rajapaksha	42,860	57.7%	Mahinda Rajapaksha	44,527	65.95			
Rejected Votes	575	0.77%	Rejected Votes	449	0.669			
Total Polled	74,860	79.83%	Total Polled	67,968	77.67			
Regis.Electors	93,769		Regis.Electors	87,510				

Kamburupitiya									
2015			2010						
CANDIDATE NAME	VOTES	%	CANDIDATE NAME	VOTES	%				
Maithripala Sirisena	22,939	36.09%	Sarath Fonseka	16,561	28.37%				
Mahinda Rajapaksha	40,084	63.06%	Mahinda Rajapaksha	40,879	70.04%				
Rejected Votes	639	1%	Rejected Votes	364	0.62%				
Total Polled	64,199	78.75%	Total Polled	58,729	75.58%				
Regis.Electors	81,524		Regis.Electors	77,705					

Devinuwara									
2015			2010						
NAME	VOTES	%	NAME	VOTES	%				
Maithripala Sirisena	24,092	39.93%	Sarath Fonseka	17,219	31.67%				
Mahinda Rajapaksha	35,795	59.32%	Mahinda Rajapaksha	36,428	67.00%				
Rejected Votes	473	0.78%	Rejected Votes	308	0.56%				
Total Polled	60,812	77.28%	Total Polled	54,680	73.30%				
Regis.Electors	78,690		Regis.Electors	74,601					





Matara										
2015			2010							
NAME	VOTES	%	NAME	VOTES	%					
Maithripala Sirisena	35,248	50.47%	Sarath Fonseka	27,102	43.97%					
Mahinda Rajapaksha	34,191	48.96%	Mahinda Rajapaksha	33,948	55.07%					
Rejected Votes	652	0.92%	Rejected Votes	367	0.59%					
Total Polled	70,488	81.04%	Total Polled	62,009	77.19%					
Regis.Electors	86,984		Regis.Electors	80,334						

Weligama								
2015			2010					
NAME	VOTES	%	NAME	VOTES	%			
Maithripala Sirisena	32,247	43.85%	Sarath Fonseka	21,978	34.20%			
Mahinda Rajapaksha	40,715	55.36%	Mahinda Rajapaksha	41,359	64.37%			
Rejected Votes	534	0.72%	Rejected Votes	333	0.52%			
Total Polled	74,079	79.27%	Total Polled	64,587	74.49%			
Regis.Electors	93,450		Regis.Electors	86,711				

HAMBANTOTA DISTRICT

Mulkirigala								
2015			2010					
NAME	VOTES	%	NAME	VOTES	%			
Maithripala Sirisena	27,601	34.14%	Sarath Fonseka	22,537	31.28%			
Mahinda Rajapaksha	52,202	64.58%	Mahinda Rajapaksha	48,187	66.88%			
Rejected Votes	658	0.81%	Rejected Votes	529	0.73%			
Total Polled	81,495	80.92%	Total Polled	72,579	77.47%			
Regis.Electors	100,711		Regis.Electors	93,685				

Beliatta									
2015			2010						
NAME	VOTES	%	NAME	VOTES	%				
Maithripala Sirisena	21,912	35.29%	Sarath Fonseka	17,965	31.59%				
Mahinda Rajapaksha	39,513	63.65%	Mahinda Rajapaksha	38,055	66.93%				
Rejected Votes	553	0.88%	Rejected Votes	324	0.57%				
Total Polled	62,636	80.06%	Total Polled	57,186	76.79%				
Regis.Electors	78,234		Regis.Electors	74,470					

Tangalle								
2015			2010					
NAME	VOTES	%	NAME	VOTES	%			
Maithripala Sirisena	32,598	33.87%	Sarath Fonseka	23,729	27.88%			
Mahinda Rajapaksha	62,739	65.18%	Mahinda Rajapaksha	60,082	70.59%			
Rejected Votes	851	0.88%	Rejected Votes	511	0.60%			
Total Polled	97,099	80.82%	Total Polled	85,630	78.27%			
Regis.Electors	120,148		Regis.Electors	109,409				

Tissamaharama									
2015			2010						
NAME	VOTES	%	NAME	VOTES	%				
Maithripala Sirisena	50,977	38.93%	Sarath Fonseka	37,426	33.77%				
Mahinda Rajapaksha	78,546	59.99%	Mahinda Rajapaksha	71,581	64.58%				
Rejected Votes	1,102	0.83%	Rejected Votes	748	0.67%				
Total Polled	132,037	80.6%	Total Polled	111,582	77.69%				
Regis.Electors	163,818		Regis.Electors	143,622					

JAFFNA DISTRICT

Kayts					
2015			2010		
CANDIDATE NAME	VOTES	%	CANDIDATE NAME	VOTES	%
Maithripala Sirisena	8,144	55.48%	Sarath Fonseka	3,976	39.83%
Mahinda Rajapaksha	5,959	40.6%	Mahinda Rajapaksha	4,611	46.19%
Rejected Votes	495	3.26%	Rejected Votes	338	3.27%
Total Polled	15,173	68.79%	Total Polled	19,436	19.43%
Regis.Electors	22,057		Regis.Electors	63,991	

Vaddukkoddai									
2015			2010						
CANDIDATE NAME	VOTES	%	CANDIDATE NAME	VOTES	%				
Maithripala Sirisena	20,873	69.58%	Sarath Fonseka	11,712	62.68%				
Mahinda Rajapaksha	7,791	25.97%	Mahinda Rajapaksha	4,247	22.73%				
Rejected Votes	1,043	3.36%	Rejected Votes	752	3.87%				
Total Polled	31,040	65.18%	Total Polled	63,991	30.37%				
Regis.Electors	47,621		Regis.Electors						

Kankesanturai								
		2010						
VOTES	%	CANDIDATE NAME	VOTES	%				
18,729	73.11%	Sarath Fonseka	8,216	56.90%				
5,705	22.27%	Mahinda Rajapaksha	4,559	31.57%				
822	3.11%	Rejected Votes	493	3.30%				
26,438	41.82%	Total Polled	14,933	21.62%				
63,217		Regis.Electors	69,082					
	VOTES 18,729 5,705 822 26,438	VOTES % 18,729 73.11% 5,705 22.27% 822 3.11% 26,438 41.82%	VOTES % 2010 CANDIDATE NAME 18,729 73.11% Sarath Fonseka 5,705 22.27% Mahinda Rajapaksha 822 3.11% Rejected Votes 26,438 41.82% Total Polled	2010 VOTES % CANDIDATE NAME VOTES 18,729 73.11% Sarath Fonseka 8,216 5,705 22.27% Mahinda Rajapaksha 4,559 822 3.11% Rejected Votes 493 26,438 41.82% Total Polled 14,933				

Manipay								
2015			2010					
NAME	VOTES	%	NAME	VOTES	%			
Maithripala Sirisena	26,958	75.67%	Sarath Fonseka	13,390	62.01%			
Mahinda Rajapaksha	7,225	20.28%	Mahinda Rajapaksha	5,749	26.62%			
Rejected Votes	960	2.62%	Rejected Votes	881	3.92%			
Total Polled	36,587	67.05%	Total Polled	22,475	31.60%			
Regis.Electors	54,567		Regis.Electors	71,114				

Kopay					
2015			2010		
NAME	VOTES	%	NAME	VOTES	%
Maithripala Sirisena	27,161	77.44%	Sarath Fonseka	13,151	64.13%
Mahinda Rajapaksha	6,211	17.71%	Mahinda Rajapaksha	4,538	22.13%
Rejected Votes	1,138	3.14%	Rejected Votes	625	2.96%
Total Polled	36,212	64.79%	Total Polled	21,133	32.12%
Regis.Electors	55,891		Regis.Electors	65,798	

Udupiddy									
2015			2010						
NAME	VOTES	%	NAME	VOTES	%				
Maithripala Sirisena	18,137	78.68%	Sarath Fonseka	8,974	67.20%				
Mahinda Rajapaksha	3,937	17.08%	Mahinda Rajapaksha	2,545	19.06%				
Rejected Votes	574	2.43%	Rejected Votes	600	4.30%				
Total Polled	23,626	60.26%	Total Polled	13,955	24.73%				
Regis.Electors	39,204		Regis.Electors	56,426					





Point Pedro									
2015			2010						
NAME	VOTES	%	NAME	VOTES	%				
Maithripala Sirisena	17,388	77.9%	Sarath Fonseka	8,585	69.30%				
Mahinda Rajapaksha	4,213	18.88%	Mahinda Rajapaksha	2,361	19.06%				
Rejected Votes	576	2.52%	Rejected Votes	440	3.43%				
Total Polled	22,896	63.36%	Total Polled	12,828	26.39%				
Regis.Electors	36,138		Regis.Electors	48,613					

Chavakachcheri									
2015			2010						
NAME	VOTES	%	NAME	VOTES	%				
Maithripala Sirisena	23,520	77.23%	Sarath Fonseka	11,599	62.39%				
Mahinda Rajapaksha	5,599	18.38%	Mahinda Rajapaksha	4,567	24.57%				
Rejected Votes	953	3.03%	Rejected Votes	860	4.42%				
Total Polled	31,409	60.75%	Total Polled	19,450	29.86%				
Regis.Electors	51,702		Regis.Electors	65,141					

Nallur					
2015			2010		
NAME	VOTES	%	NAME	VOTES	%
Maithripala Sirisena	24,929	79.87%	Sarath Fonseka	11,543	70.42%
Mahinda Rajapaksha	5,405	17.32%	Mahinda Rajapaksha	3,554	21.68%
Rejected Votes	660	2.07%	Rejected Votes	557	3.29%
Total Polled	31,872	68.25%	Total Polled	16,948	23.36%
Regis.Electors	46,699		Regis.Electors	72,558	

Jaffna					
2015			2010		
NAME	VOTES	%	NAME	VOTES	%
Maithripala Sirisena	17,994	77.91%	Sarath Fonseka	7,914	66.17%
Mahinda Rajapaksha	4,502	19.49%	Mahinda Rajapaksha	3,296	27.56%
Rejected Votes	423	1.8%	Rejected Votes	454	3.66%
Total Polled	23,519	71.16%	Total Polled	12,414	19.18%
Regis.Electors	33,050		Regis.Electors	64,714	

Kilinochchi									
2015			2010						
NAME	VOTES	%	NAME	VOTES	%				
Maithripala Sirisena	38,856	72.11%	Sarath Fonseka	4,717	75.11%				
Mahinda Rajapaksha	13,300	24.68%	Mahinda Rajapaksha	991	15.78%				
Rejected Votes	1,940	3.48%	Rejected Votes	285	4.36%				
Total Polled	55,826	70.58%	Total Polled	6,566	7.23%				
Regis.Electors	79,093		Regis.Electors	90,811					

VANNI DISTRICT

Mannar									
2015			2010						
CANDIDATE NAME	VOTES	%	CANDIDATE NAME	VOTES	%				
Maithripala Sirisena	45,543	85.13%	Sarath Fonseka	20,157	70.19%				
Mahinda Rajapaksha	6,824	12.76%	Mahinda Rajapaksha	6,656	23.18%				
Rejected Votes	895	1.65%	Rejected Votes	455	1.56%				
Total Polled	54,395	68.48%	Total Polled	29,172	34.19%				
Regis.Electors	79,433		Regis.Electors	85,322					

Vavuniya									
2015			2010						
CANDIDATE NAME	VOTES	%	CANDIDATE NAME	VOTES	%				
Maithripala Sirisena	55,683	75.17%	Sarath Fonseka	31,796	66.02%				
Mahinda Rajapaksha	16,678	22.51%.	Mahinda Rajapaksha	13,742	28.53%				
Rejected Votes	1,371	82%	Rejected Votes	1,335	2.70%				
Total Polled	75,451	68.78%	Total Polled	49,498	43.83%				
Regis.Electors	109705		Regis.Electors	112,924					

Mullaitivu									
2015			2010						
CANDIDATE NAME	VOTES	%	CANDIDATE NAME	VOTES	%				
Maithripala Sirisena	35,441	78.95%	Sarath Fonseka	6,882	73.47%				
Mahinda Rajapaksha	7,935	17.68%	Mahinda Rajapaksha	1,726	18.43%				
Rejected Votes	1,052	2.29%	Rejected Votes	258	2.68%				
Total Polled	45,941	71.87%	Total Polled	9,625	14.00%				
Regis.Electors	63,920		Regis.Electors	68,729					

BATTICALOA DISTRICT

Kaikudan									
2015			2010						
NAME	VOTES	%	NAME	VOTES	%				
Maithripala Sirisena	60,342	83.72%	Sarath Fonseka	35,608	60.45%				
Mahinda Rajapaksha	10,337	14.34%	Mahinda Rajapaksha	20,112	34.14%				
Rejected Votes	747	1.03%	Rejected Votes	1,281	2.13%				
Total Polled	72,822	69.32%	Total Polled	60,186	61.96%				
Regis.Electors	105,056		Regis.Electors	97,135					

Batticaloa									
2015			2010						
NAME	VOTES	%	NAME	VOTES	%				
Maithripala Sirisena	97,779	80.39%	Sarath Fonseka	69,975	68.74%				
Mahinda Rajapaksha	21,473	17.65%	Mahinda Rajapaksha	28,090	27.59%				
Rejected Votes	1,106	0.9%	Rejected Votes	1,885	1.82%				
Total Polled	122,743	71.16%	Total Polled	103,685	66.66%				
Regis.Electors	172,499		Regis.Electors	155,537					

Padiruppu									
2015			2010						
NAME	VOTES	%	NAME	VOTES	%				
Maithripala Sirisena	44,485	81.76%	Sarath Fonseka	36,776	80.12%				
Mahinda Rajapaksha	8,216	15.1%	Mahinda Rajapaksha	5,968	13.00%				
Rejected Votes	627	1.14%	Rejected Votes	1,161	2.47%				
Total Polled	55,039	62.82%	Total Polled	47,065	58.13%				
Regis.Electors	87,612		Regis.Electors	80,972					

DIGAMADULLA DISTRICT

Ampara									
2015			2010						
NAME	VOTES	%	NAME	VOTES	%				
Maithripala Sirisena	47,658	38.11%	Sarath Fonseka	32,895	30.45%				
Mahinda Rajapaksha	76,409	61.1%	Mahinda Rajapaksha	73,389	67.94%				
Rejected Votes	911	0.72%	Rejected Votes	608	0.56%				
Total Polled	125,975	77.76%	Total Polled	108,634	74.67%				
Regis.Electors	161,999		Regis.Electors	145,479					

Sammanturai										
2015			2010							
CANDIDATE NAME	VOTES	%	CANDIDATE NAME	VOTES	%					
Maithripala Sirisena	46,827	84.63%	Sarath Fonseka	27,003	55.95%					
Mahinda Rajapaksha	7,797	14.09%	Mahinda Rajapaksha	19,991	41.42%					
Rejected Votes	412	0.74%	Rejected Votes	556	1.14%					
Total Polled	55,745	69.37%	Total Polled	48,818	68.33%					
Regis.Electors	80,357		Regis.Electors	71,442						





Kalmur	nai				
2015			2010		
CANDIDATE NAME	VOTES	%	CANDIDATE NAME	VOTES	%
Maithripala Sirisena	45,411	89.81%	Sarath Fonseka	32,946	75.76%
Mahinda Rajapaksha	4,683	9.26%	Mahinda Rajapaksha	9,564	21.99%
Rejected Votes	342	0.67%	Rejected Votes	544	1.24%
Total Polled	50,903	71.44%	Total Polled	44,030	66.58%
Regis.Electors	71,254		Regis.Electors	66,135	

		2010		
VOTES	%	NAME	VOTES	%
81,547	77.55%	Sarath Fonseka	54,374	59.89%
22,425	21.33%	Mahinda Rajapaksha	33,979	37.42%
802	0.76%	Rejected Votes	1,066	1.16%
105,950	69.64%	Total Polled	91,862	66.67%
152,147		Regis.Electors	137,779	
	VOTES 81,547 22,425 802 105,950	VOTES % 81,547 77.55% 22,425 21.33% 802 0.76% 105,950 69.64%	VOTES % 2010 81,547 77.55% Sarath Fonseka 22,425 21.33% Mahinda Rajapaksha 802 0.76% Rejected Votes 105,950 69.64% Total Polled	2010 VOTES % NAME VOTES 81,547 77.55% Sarath Fonseka 54,374 22,425 21.33% Mahinda Rajapaksha 33,979 802 0.76% Rejected Votes 1,066 105,950 69.64% Total Polled 91,862

TRINCOMALEE DISTRICT

Seruwil	a				
2015			2010		
NAME	VOTES	%	NAME	VOTES	%
Maithripala Sirisena	26,716	51.12%	Sarath Fonseka	15,260	34.47%
Mahinda Rajapaksha	24,833	47.52%	Mahinda Rajapaksha	27,932	63.10%
Rejected Votes	442	0.84%	Rejected Votes	563	1.26%
Total Polled	52,703	71.15%	Total Polled	44,832	64.93%
Regis.Electors	74,070		Regis.Electors	69,047	

Trincor	male	ee			
2015			2010		
NAME	VOTES	%	NAME	VOTES	%
Maithripala Sirisena	49,650	79.11%	Sarath Fonseka	35,887	69.42%
Mahinda Rajapaksha	12,056	19.21%	Mahinda Rajapaksha	13,935	26.95%
Rejected Votes	816	1.28%	Rejected Votes	1,050	1.99%
Total Polled	63575	73.09%	Total Polled	52,748	60.85%
Regis.Electors	86,978		Regis.Electors	86,685	

Mutur					
2015			2010		
NAME	VOTES	%	NAME	VOTES	%
Maithripala Sirisena	57,532	87.54%	Sarath Fonseka	32,631	59.09%
Mahinda Rajapaksha	7,132	10.85%	Mahinda Rajapaksha	21,002	38.03%
Rejected Votes	461	0.7%	Rejected Votes	696	1.24%
Total Polled	66,180	69.08%	Total Polled	55,915	65.47%
Regis.Electors	95,804		Regis.Electors	85,401	

KURUNEGALA DISTRICT

Galgamuwa									
2015			2010						
CANDIDATE NAME	VOTES	%	CANDIDATE NAME	VOTES	%				
Maithripala Sirisena	31,027	39.51%	Sarath Fonseka	21,666	31.10%				
Mahinda Rajapaksha	46,848	59.66%	Mahinda Rajapaksha	46,752	67.11%				
Rejected Votes	602	0.76%	Rejected Votes	334	0.48%				
Total Polled	79,132	76.46%	Total Polled	69,995	72.64%				
Regis.Electors	103,488		Regis.Electors	96,354					

Nikaweratiya								
2015			2010					
CANDIDATE NAME	VOTES	%	CANDIDATE NAME	VOTES	%			
Maithripala Sirisena	31,444	43.59%	Sarath Fonseka	21,830	33.91%			
Mahinda Rajapaksha	40,015	55.47%	Mahinda Rajapaksha	41,510	64.49%			
Rejected Votes	658	0.9%	Rejected Votes	432	0.67%			
Total Polled	72,801	76.71%	Total Polled	64,801	73.72%			
Regis.Electors	94,910		Regis.Electors	87,897				

Yapahuwa								
2015			2010					
NAME	VOTES	%	NAME	VOTES	%			
Maithripala Sirisena	36,058	41.88%	Sarath Fonseka	25,199	32.98%			
Mahinda Rajapaksha	49,289	57.25%	Mahinda Rajapaksha	49,854	65.24%			
Rejected Votes	654	41.88%	Rejected Votes	502	0.65%			
Total Polled	86,744	0.75%	Total Polled	76,920	72.72%			
Regis.Electors	113,858		Regis.Electors	105,779				

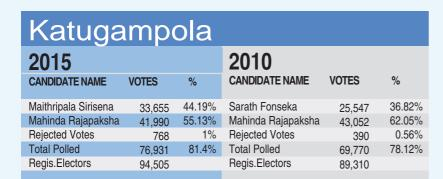
Hiriyala					
2015			2010		
NAME	VOTES	%	NAME	VOTES	%
Maithripala Sirisena	33,944	46.4%	Sarath Fonseka	22,538	34.22%
Mahinda Rajapaksha	38,538	52.68%	Mahinda Rajapaksha	42,240	64.14%
Rejected Votes	847	46.4%	Rejected Votes	548	0.83%
Total Polled	73,995	1.14%	Total Polled	66,401	72.06%
Regis.Electors	97,886		Regis.Electors	92,150	

Wariyapola								
2015			2010					
NAME	VOTES	%	NAME	VOTES	%			
Maithripala Sirisena	24,562	41.24%	Sarath Fonseka	16,282	30.38%			
Mahinda Rajapaksha	34,499	57.92%	Mahinda Rajapaksha	36,497	68.09%			
Rejected Votes	448	0.75%	Rejected Votes	343	0.64%			
Total Polled	60,012	78.12%	Total Polled	53,941	75.02%			
Regis.Electors	76,817		Regis.Electors	71,905				

Panduwasnuwara									
2015			2010						
NAME	VOTES	%	NAME	VOTES	%				
Maithripala Sirisena	25,172	43.57%	Sarath Fonseka	19,681	36.94%				
Mahinda Rajapaksha	32,197	55.73%	Mahinda Rajapaksha	32,854	61.66%				
Rejected Votes	403	0.69%	Rejected Votes	270	0.50%				
Total Polled	58,179	78.51%	Total Polled	53,555	76.36%				
Regis.Electors	74,100		Regis.Electors	70,131					

Bingiriy	/a				
2015			2010		
CANDIDATE NAME	VOTES	%	CANDIDATE NAME	VOTES	%
Maithripala Sirisena	31,166	54.28%	Sarath Fonseka	23,273	37.43%
Mahinda Rajapaksha	37,574	45.02%	Mahinda Rajapaksha	38,036	61.18%
Rejected Votes	517	0.74%	Rejected Votes	360	0.58%
Total Polled	69,739	78.97%	Total Polled	62,534	75.85%
Regis.Electors	88,306		Regis.Electors	82,441	





Kuliyapitiya								
2015			2010					
NAME	VOTES	%	NAME	VOTES	%			
Maithripala Sirisena	37,528	48.55%	Sarath Fonseka	27,813	39.36%			
Mahinda Rajapaksha	39,115	50.61%	Mahinda Rajapaksha	41,881	59.26%			
Rejected Votes	568	0.73%	Rejected Votes	349	0.49%			
Total Polled	77,862	77.49%	Total Polled	71,017	74.96%			
Regis.Electors	100,474		Regis.Electors	94,743				

Dambadeniya								
2015			2010					
NAME	VOTES	%	NAME	VOTES	%			
Maithripala Sirisena	32,964	44.02%	Sarath Fonseka	23,056	33.88%			
Mahinda Rajapaksha	41,422	55.31%	Mahinda Rajapaksha	44,172	64.91%			
Rejected Votes	621	0.82%	Rejected Votes	436	0.64%			
Total Polled	75,512	79.86%	Total Polled	68,483	76.41%			
Regis.Electors	94,560		Regis.Electors	89,631				

Polgahawela									
2015			2010						
NAME	VOTES	%	NAME	VOTES	%				
Maithripala Sirisena	28,365	47.34%	Sarath Fonseka	19,328	35.43%				
Mahinda Rajapaksha	31,108	51.92%	Mahinda Rajapaksha	34,501	63.24%				
Rejected Votes	435	0.72%	Rejected Votes	311	0.57%				
Total Polled	60,354	78.06%	Total Polled	54,866	74.87%				
Regis.Electors	77,321		Regis.Electors	73,283					

Kurunegala									
2015			2010						
NAME	VOTES	%	NAME	VOTES	%				
Maithripala Sirisena	37,895	54.28%	Sarath Fonseka	25,113	41.22%				
Mahinda Rajapaksha	31,429	45.02%	Mahinda Rajapaksha	34,912	57.31%				
Rejected Votes	583	0.83%	Rejected Votes	492	0.80%				
Total Polled	70,398	78.8%	Total Polled	61,414	75.33%				
Regis.Electors	89,332		Regis.Electors	81,523					

Mawathagama								
2015			2010					
CANDIDATE NAME	VOTES	%	CANDIDATE NAME	VOTES	%			
Maithripala Sirisena	35,591	51.22%	Sarath Fonseka	23,999	39.16%			
Mahinda Rajapaksha	33,243	47.84%	Mahinda Rajapaksha	36,237	59.13%			
Rejected Votes	834	1.19%	Rejected Votes	458	0.74%			
Total Polled	70,315	77.54%	Total Polled	61,744	74.70%			
Regis.Electors	90,682		Regis.Electors	82,656				

Dodangaslanda									
2015			2010						
CANDIDATE NAME	VOTES	%	CANDIDATE NAME	VOTES	%				
Maithripala Sirisena	23,847	45.50%	Sarath Fonseka	17,596	37.07%				
Mahinda Rajapaksha	28,010	53.45%	Mahinda Rajapaksha	28,907	60.89%				
Rejected Votes	512	0.97%	Rejected Votes	308	0.64%				
Total Polled	52,921	75.38%	Total Polled	47,779	72.56%				
Regis.Electors	70,204		Regis.Electors	65,846					

PUTTALAM DISTRICT

Puttalam									
2015			2010						
NAME	VOTES	%	NAME	VOTES	%				
Maithripala Sirisena	58,844	69.82%	Sarath Fonseka	36,971	57.50%				
Mahinda Rajapaksha	24,235	28.76%	Mahinda Rajapaksha	25,751	40.05%				
Rejected Votes	1,151	1.35%	Rejected Votes	941	1.44%				
Total Polled	85,428	67.96%	Total Polled	65,243	63.56%				
Regis.Electors	125,702		Regis.Electors	102,643					

Anamaduwa									
2015			2010						
NAME	VOTES	%	NAME	VOTES	%				
Maithripala Sirisena	31,026	36.89%	Sarath Fonseka	19,622	27.67%				
Mahinda Rajapaksha	52,225	62.1%	Mahinda Rajapaksha	49,895	70.37%				
Rejected Votes	778	0.92%	Rejected Votes	508	0.71%				
Total Polled	84,871	75.12%	Total Polled	71,414	70.22%				
Regis.Electors	112,978		Regis.Electors	101,696					

Chilaw					
2015			2010		
NAME	VOTES	%	NAME	VOTES	%
Maithripala Sirisena	42,187	48.5%	Sarath Fonseka	29,541	38.63%
Mahinda Rajapaksha	43,928	50.5%	Mahinda Rajapaksha	45,617	59.65%
Rejected Votes	985	1.12%	Rejected Votes	558	0.72%
Total Polled	87970	74.44%	Total Polled	77,028	71.16%
Regis.Electors	118,171		Regis.Electors	108,244	

Nattandiya									
2015			2010						
NAME	VOTES	%	NAME	VOTES	%				
Maithripala Sirisena	29,934	47.11%	Sarath Fonseka	21,612	37.83%				
Mahinda Rajapaksha	33,119	52.12%	Mahinda Rajapaksha	34,799	60.92%				
Rejected Votes	558	0.87%	Rejected Votes	355	0.62%				
Total Polled	64,097	71.24%	Total Polled	57,479	69.07%				
Regis.Electors	89,975		Regis.Electors	83,218					

Wennappuw									
2015			2010						
CANDIDATE NAME	VOTES	%	CANDIDATE NAME	VOTES	%				
Maithripala Sirisena	35,218	46.75%	Sarath Fonseka	26,023	38.36%				
Mahinda Rajapaksha	39,523	52.46%	Mahinda Rajapaksha	40,931	60.34%				
Rejected Votes	722	0.95%	Rejected Votes	471	0.69%				
Total Polled	76,061	71.63%	Total Polled	68,304	68.46%				
Regis.Electors	106,183		Regis.Electors	99,774					





ANURADHAPURA DISTRICT

Medawachchiya									
2015			2010						
CANDIDATE NAME	VOTES	%	CANDIDATE NAME	VOTES	%				
Maithripala Sirisena	24,261	40.02%	Sarath Fonseka	14,971	28.80%				
Mahinda Rajapaksha	35,772	59.01%	Mahinda Rajapaksha	35,996	69.25%				
Rejected Votes	426	0.7%	Rejected Votes	293	0.56%				
Total Polled	61,046	74.45%	Total Polled	52,275	69.07%				
Regis.Electors	81,996		Regis.Electors	75,683					

Horowupotana									
2015			2010						
NAME	VOTES	%	NAME	VOTES	%				
Maithripala Sirisena	27,662	45.95%	Sarath Fonseka	17,054	32.99%				
Mahinda Rajapaksha	31,847	52.9%	Mahinda Rajapaksha	33,622	65.05%				
Rejected Votes	468	0.77%	Rejected Votes	356	0.68%				
Total Polled	60,669	74.82%	Total Polled	52,043	70.72%				
Regis.Electors	81,099		Regis.Electors	73,590					

Anuradhapura-East									
2015			2010						
NAME	VOTES	%	NAME	VOTES	%				
Maithripala Sirisena	35,779	47.49%	Sarath Fonseka	22,270	34.48%				
Mahinda Rajapaksha	38,947	51.69%	Mahinda Rajapaksha	41,418	64.13%				
Rejected Votes	651	0.86%	Rejected Votes	517	0.79%				
Total Polled	75,998	77.89%	Total Polled	65,099	73.84%				
Regis.Electors	97,576		Regis.Electors	88,157					

Kalawewa									
2015			2010						
NAME	VOTES	%	NAME	VOTES	%				
Maithripala Sirisena	41,612	43.09%	Sarath Fonseka	25,591	30.11%				
Mahinda Rajapaksha	54,008	55.92%	Mahinda Rajapaksha	57,967	68.20%				
Rejected Votes	771	0.79%	Rejected Votes	650	0.76%				
Total Polled	97,351	77.16%	Total Polled	85,649	74.30%				
Regis.Electors	125,162		Regis.Electors	115,275					

Mihintale								
2015			2010					
NAME	VOTES	%	NAME	VOTES	%			
Maithripala Sirisena	22,860	46.28%	Sarath Fonseka	13,928	32.83%			
Mahinda Rajapaksha	26,032	52.71%	Mahinda Rajapaksha	27,619	65.09%			
Rejected Votes	406	0.82%	Rejected Votes	358	0.84%			
Total Polled	49,796	76.87%	Total Polled	42,787	72.35%			
Regis.Electors	64,778		Regis.Electors	59,137				

Kekirawa									
2015			2010						
CANDIDATE NAME	VOTES	%	CANDIDATE NAME	VOTES	%				
Maithripala Sirisena	29,410	46.93%	Sarath Fonseka	18,431	34.46%				
Mahinda Rajapaksha	32,563	51.96%	Mahinda Rajapaksha	34,101	63.75%				
Rejected Votes	559	0.88%	Rejected Votes	396	0.73%				
Total Polled	63,225	75.78%	Total Polled	53,887	72.93%				
Regis.Electors	83,431		Regis.Electors	73,885					

Anuradhapura-West								
2015			2010					
NAME	VOTES	%	NAME	VOTES	%			
Maithripala Sirisena	33,791	43.91%	Sarath Fonseka	21,288	32.97			
Mahinda Rajapaksha	42,349	55.03%	Mahinda Rajapaksha	41,965	64.99%			
Rejected Votes	720	0.93%	Rejected Votes	583	0.89%			
Total Polled	77,677	75.64%	Total Polled	65,158	69.66%			
Regis.Electors	102,691		Regis.Electors	93,534				

POLONNARUWA DISTRICT

Minneriya										
2015			2010							
CANDIDATE NAME	VOTES	%	CANDIDATE NAME	VOTES	%					
Maithripala Sirisena	32,744	50.22%	Sarath Fonseka	16,517	28.98%					
Mahinda Rajapaksha	31,747	48.69%	Mahinda Rajapaksha	39,587	69.46%					
Rejected Votes	491	0.75%	Rejected Votes	350	0.61%					
Total Polled	65,689	78.77%	Total Polled	57,340	74.39%					
Regis.Electors	83,395		Regis.Electors	77,084						

Medirigiriya									
2015			2010						
NAME	VOTES	%	NAME	VOTES	%				
Maithripala Sirisena	32,875	53.89%	Sarath Fonseka	18,979	34.95%				
Mahinda Rajapaksha	27,623	45.28%	Mahinda Rajapaksha	34,613	63.74%				
Rejected Votes	307	0.5%	Rejected Votes	281	0.51%				
Total Polled	61314	79.11%	Total Polled	54,583	75.39%				
Regis.Electors	77,505		Regis.Electors	72,402					

Polonnaruwa								
2015			2010					
NAME	VOTES	%	NAME	VOTES	%			
Maithripala Sirisena	72,875	62.86%	Sarath Fonseka	35,473	36.28%			
Mahinda Rajapaksha	41,961	36.19%	Mahinda Rajapaksha	60,718	62.10%			
Rejected Votes	850	0.73%	Rejected Votes	710	0.72%			
Total Polled	116,785	79.87%	Total Polled	98,478	75.26%			
Regis.Electors	146,225		Regis.Electors	130,851				

BADULLA DISTRICT

Maniyangane								
2015			2010					
NAME	VOTES	%	NAME	VOTES	%			
Maithripala Sirisena	31,495	41.8%	Sarath Fonseka	24,057	37.67%			
Mahinda Rajapaksha	42,718	56.69%	Mahinda Rajapaksha	38,486	60.26%			
Rejected Votes	930	1.22%	Rejected Votes	491	0.76%			
Total Polled	76,281	79.7%	Total Polled	64,354	75.21%			
Regis.Electors	95,715		Regis.Electors	85,562				

Wiyaluwa										
2015			2010							
NAME	VOTES	%	NAME	VOTES	%					
Maithripala Sirisena	15,128	38.42%	Sarath Fonseka	12,529	36.56%					
Mahinda Rajapaksha	23,518	59.72%	Mahinda Rajapaksha	20,816	60.75%					
Rejected Votes	822	2.04%	Rejected Votes	1,068	3.02%					
Total Polled	40,201	78.37%	Total Polled	35,335	73.26%					
Regis.Electors	51,295		Regis.Electors	48,231						





Passara									
2015			2010						
CANDIDATE NAME	VOTES	%	CANDIDATE NAME	VOTES	%				
Maithripala Sirisena	25,598	54.47%	Sarath Fonseka	22,601	53.14%				
Mahinda Rajapaksha	20,202	42.99%	Mahinda Rajapaksha	18,529	43.57%				
Rejected Votes	900	1.88%	Rejected Votes	716	1.66%				
Total Polled	47896	76.15%	Total Polled	43,247	72.08%				
Regis.Electors	62,901		Regis.Electors	60,002					

Badulla								
2015			2010					
CANDIDATE NAME	VOTES	%	CANDIDATE NAME	VOTES	%			
Maithripala Sirisena	22,659	52.41%	Sarath Fonseka	17,917	46.67%			
Mahinda Rajapaksha	20,062	46.4%	Mahinda Rajapaksha	19,799	51.57%			
Rejected Votes	630	1.44%	Rejected Votes	441	1.14%			
Total Polled	43,864	79.49%	Total Polled	38,833	75.45%			
Regis.Electors	55,185		Regis.Electors	51,468				

Hali-Ela								
2015			2010					
NAME	VOTES	%	NAME	VOTES	%			
Maithripala Sirisena	27,797	51.17%	Sarath Fonseka	21,946	46.79%			
Mahinda Rajapaksha	25,420	46.8%	Mahinda Rajapaksha	23,758	50.65%			
Rejected Votes	1,040	1.88%	Rejected Votes	665	1.40%			
Total Polled	55,362	79.19%	Total Polled	47,571	75.36%			
Regis.Electors	69,909		Regis.Electors	63,124				

Uva-Paranagama									
		2010							
VOTES	%	NAME	VOTES	%					
22,894	46.75%	Sarath Fonseka	18,696	42.05%					
25,337	51.74%	Mahinda Rajapaksha	24,831	55.85%					
621	1.25%	Rejected Votes	425	0.95%					
49,587	79.1%	Total Polled	44,884	75.47%					
62,689		Regis.Electors	59,472						
	VOTES 22,894 25,337 621 49,587	VOTES % 22,894 46.75% 25,337 51.74% 621 1.25% 49,587 79.1%	VOTES % NAME 22,894 46.75% Sarath Fonseka 25,337 51.74% Mahinda Rajapaksha 621 1.25% Rejected Votes 49,587 79.1% Total Polled	2010 VOTES % NAME VOTES 22,894 46.75% Sarath Fonseka 18,696 25,337 51.74% Mahinda Rajapaksha 24,831 621 1.25% Rejected Votes 425 49,587 79.1% Total Polled 44,884					

Welimada									
2015			2010						
NAME	VOTES	%	NAME	VOTES	%				
Maithripala Sirisena	29,431	50.68%	Sarath Fonseka	23,092	45.07%				
Mahinda Rajapaksha	27,874	48%	Mahinda Rajapaksha	27,252	53.19%				
Rejected Votes	664	1.13%	Rejected Votes	509	0.98%				
Total Polled	58,739	78.91%	Total Polled	51,741	75.06%				
Regis.Electors	74,436		Regis.Electors	68,937					

Bandarawela									
2015			2010						
NAME	VOTES	%	NAME	VOTES	%				
Maithripala Sirisena	32,766	50.42%	Sarath Fonseka	26,085	45.51%				
Mahinda Rajapaksha	31,272	48.12%	Mahinda Rajapaksha	29,975	52.30%				
Rejected Votes	966	1.46%	Rejected Votes	735	1.27%				
Total Polled	65,947	79.31%	Total Polled	58,046	75.08%				
Regis.Electors	83,147		Regis.Electors	77,312					

Haputale									
2015			2010						
CANDIDATE NAME	VOTES	%	CANDIDATE NAME	VOTES	%				
Maithripala Sirisena	28,725	58.02%	Sarath Fonseka	23,856	54.02%				
Mahinda Rajapaksha	19,725	39.84%	Mahinda Rajapaksha	19,135	43.33%				
Rejected Votes	874	1.73%	Rejected Votes	831	1.85%				
Total Polled	50,381	77.26%	Total Polled	44,990	74.11%				
Regis.Electors	65,209		Regis.Electors	60,70					

MONERAGALA DISTRICT

Bibile					
2015			2010		
CANDIDATE NAME	VOTES	%	CANDIDATE NAME	VOTES	%
Maithripala Sirisena	23,704	37.89%	Sarath Fonseka	15,649	28.98%
Mahinda Rajapaksha	37,987	60.72%	Mahinda Rajapaksha	34,523	67.22%
Rejected Votes	775	1.22%	Rejected Votes	544	1.05%
Total Polled	63,340	76.31%	Total Polled	51,901	69.49%
Regis.Electors	83,003		Regis.Electors	74,692	

Moneragala									
2015			2010						
NAME	VOTES	%	NAME	VOTES	%				
Maithripala Sirisena	30,381	37.18%	Sarath Fonseka	19,990	29.36%				
Mahinda Rajapaksha	50,408	61.69%	Mahinda Rajapaksha	46,731	68.63%				
Rejected Votes	1,113	1.34%	Rejected Votes	743	1.08%				
Total Polled	82,829	76.92%	Total Polled	68,839	71.42%				
Regis.Electors	107,678		Regis.Electors	96,386					

Wellawaya									
2015			2010						
NAME	VOTES	%	NAME	VOTES	%				
Maithripala Sirisena	43,678	36.1%	Sarath Fonseka	27,369	28.10%				
Mahinda Rajapaksha	76,069	62.87%	Mahinda Rajapaksha	68,310	70.12%				
Rejected Votes	1,349	1.1%	Rejected Votes	790	0.80%				
Total Polled	122,337	82.04%	Total Polled	98,204	75.80%				
Regis.Electors	149,116		Regis.Electors	129,564					

RATNAPURA DISTRICT

Enellyagoda									
2015			2010						
NAME	VOTES	%	NAME	VOTES	%				
Maithripala Sirisena	32,106	40.93%	Sarath Fonseka	22,277	32.02%				
Mahinda Rajapaksha	45,606	58.14%	Mahinda Rajapaksha	46,177	66.37%				
Rejected Votes	638	0.81%	Rejected Votes	416	0.59%				
Total Polled	79,081	82.23%	Total Polled	69,991	78.19%				
Regis.Electors	96,170		Regis.Electors	89,518					

Ratnapura									
2015			2010						
NAME	VOTES	%	NAME	VOTES	%				
Maithripala Sirisena	43,608	43.80%	Sarath Fonseka	29,891	34.61%				
Mahinda Rajapaksha	54,989	55.24%	Mahinda Rajapaksha	55,225	63.95%				
Rejected Votes	1074	1.07%	Rejected Votes	575	0.66%				
Total Polled	100,626	83.09%	Total Polled	86,931	80.40%				
Regis.Electors	121,108		Regis.Electors	108,122					

Pelmadulla									
2015			2010						
CANDIDATE NAME	VOTES	%	CANDIDATE NAME	VOTES	%				
Maithripala Sirisena	33,095	47.92%	Sarath Fonseka	24,283	40.26%				
Mahinda Rajapaksha	34,975	50.64%	Mahinda Rajapaksha	34,773	57.65%				
Rejected Votes	834	1.19%	Rejected Votes	617	1.01%				
Total Polled	69,896	83.27%	Total Polled	60,936	80.51%				
Regis.Electors	83,934		Regis.Electors	75,685					





Balangoda									
2015			2010						
CANDIDATE NAME	VOTES	%	CANDIDATE NAME	VOTES	%				
Maithripala Sirisena	40,501	46.84%	Sarath Fonseka	28,201	36.87%				
Mahinda Rajapaksha	44,798	51.81%	Mahinda Rajapaksha	46,716	61.07%				
Rejected Votes	1,009	1.15%	Rejected Votes	589	0.76%				
Total Polled	87,483	82.09%	Total Polled	77,079	79.58%				
Regis.Electors	106,575		Regis.Electors	96,855					

Rakwana									
2015			2010						
NAME	VOTES	%	NAME	VOTES	%				
Maithripala Sirisena	38,366	46.45%	Sarath Fonseka	27,302	37.74%				
Mahinda Rajapaksha	42,940	51.99%	Mahinda Rajapaksha	43,368	59.95%				
Rejected Votes	1,023	1.22%	Rejected Votes	562	0.77%				
Total Polled	83,612	81.48%	Total Polled	72,906	78.49%				
Regis.Electors	102,618		Regis.Electors	92,891					

Nivitiga	la				
2015			2010		
NAME	VOTES	%	NAME	VOTES	%
Maithripala Sirisena	32188	40.35%	Sarath Fonseka	22,431	32.37%
Mahinda Rajapaksha	46,275	58.01%	Mahinda Rajapaksha	45,248	65.30%
Rejected Votes	956	1.18%	Rejected Votes	574	0.82%
Total Polled	80,728	83.96%	Total Polled	69,866	80.33%
Regis.Electors	96.156		Regis.Electors	86,973	

Kalawana										
2015			2010							
NAME	VOTES	%	NAME	VOTES	%					
Maithripala Sirisena	19,508	37.1%	Sarath Fonseka	14,009	30.14%					
Mahinda Rajapaksha	32,336	61.5%	Mahinda Rajapaksha	31,514	67.81%					
Rejected Votes	511	0.96%	Rejected Votes	278	0.59%					
Total Polled	53,091	84.58%	Total Polled	46,754	81.69%					
Regis.Electors	62,773		Regis.Electors	57.232						

Kolonr	a				
2015			2010		
NAME	VOTES	%	NAME	VOTES	%
Maithripala Sirisena	44,089	39.85%	Sarath Fonseka	31,029	31.68%
Mahinda Rajapaksha	65,270	59.00%	Mahinda Rajapaksha	65,255	66.63%
Rejected Votes	1,285	1.15%	Rejected Votes	708	0.72%
Total Polled	111,921	79.52%	Total Polled	98,640	77.44%
Regis.Electors	140,748		Regis.Electors	127,375	

KEGALLE DISTRICT Dedigama 2015 2010 CANDIDATE NAME VOTES % CANDIDATE NAME 32,163 46.16% Maithripala Sirisena Sarath Fonseka 23,097 36.24% Mahinda Rajapaksha 36,838 52.87% 62.34% Mahinda Rajapaksha 39,736 0.60% Rejected Votes 715 1.02% Rejected Votes 383 Total Polled Total Polled 70,387 64,121 76.74% Regis.Electors 87,800 Regis.Electors 83,554

Rambukkana									
2015			2010						
NAME	VOTES	%	NAME	VOTES	%				
Maithripala Sirisena	22,690	44.82%	Sarath Fonseka	15,967	34.33%				
Mahinda Rajapaksha	27,400	54.12%	Mahinda Rajapaksha	29,864	64.20%				
Rejected Votes	457	0.89%	Rejected Votes	346	0.74%				
Total Polled	51,085	78.19%	Total Polled	46,863	75.19%				
Regis.Electors	65,337		Regis.Electors	62,325					

Galigamuwa									
2015			2010						
CANDIDATE NAME	VOTES	%	CANDIDATE NAME	VOTES	%				
Maithripala Sirisena	22,699	43.73%	Sarath Fonseka	16,077	33.53%				
Mahinda Rajapaksha	28,608	55.11%	Mahinda Rajapaksha	30,980	64.61%				
Rejected Votes	855	1.62%	Rejected Votes	330	0.68%				
Total Polled	52,766	78.32%	Total Polled	48,276	74.77%				
Regis.Electors	67,375		Regis.Electors	64,565					

Kegalle										
2015			2010							
NAME	VOTES	%	NAME	VOTES	%					
Maithripala Sirisena	23,853	43.51%	Sarath Fonseka	15,791	31.79%					
Mahinda Rajapaksha	30,452	55.54%	Mahinda Rajapaksha	33,129	66.69%					
Rejected Votes	630	1.14%	Rejected Votes	372	0.74%					
Total Polled	55,457	77.91%	Total Polled	50,046	74.56%					
Regis.Electors	71,183		Regis.Electors	67,118						

Mawanella									
2015			2010						
NAME	VOTES	%	NAME	VOTES	%				
Maithripala Sirisena	40,066	57.74%	Sarath Fonseka	27,039	44.82%				
Mahinda Rajapaksha	28,561	41.16%	Mahinda Rajapaksha	32,335	53.60%				
Rejected Votes	778	1.11%	Rejected Votes	434	0.71%				
Total Polled	70,167	77.42%	Total Polled	60,761	73.15%				
Regis.Electors	90,627		Regis.Electors	83,066					

Aranayake										
2015			2010							
NAME	VOTES	%	NAME	VOTES	%					
Maithripala Sirisena	19,297	47.48%	Sarath Fonseka	13,469	35.88%					
Mahinda Rajapaksha	20,742	51.04%	Mahinda Rajapaksha	23,204	61.81%					
Rejected Votes	417	1.02%	Rejected Votes	268	0.71%					
Total Polled	41058	77.17%	Total Polled	37,811	73.58%					
Regis.Electors	53,207		Regis.Electors	51,391						

Yatiyantota									
2015			2010						
NAME	VOTES	%	NAME	VOTES	%				
Maithripala Sirisena	26,970	45.94%	Sarath Fonseka	20,346	38.32%				
Mahinda Rajapaksha	30,890	52.62%	Mahinda Rajapaksha	31,456	59.25%				
Rejected Votes	809	1.36%	Rejected Votes	431	0.81%				
Total Polled	59,512	80.16%	Total Polled	53,521	76.50%				
Regis.Electors	74,244		Regis.Electors	69,964					

Ruwanwella									
2015			2010						
NAME	VOTES	%	NAME	VOTES	%				
Maithripala Sirisena	26,984	46.06%	Sarath Fonseka	19,819	36.86%				
Mahinda Rajapaksha	30,922	52.79%	Mahinda Rajapaksha	33,145	61.65%				
Rejected Votes	577	0.98%	Rejected Votes	458	0.84%				
Total Polled	59,158	80.49%	Total Polled	54,222	76.97%				
Regis.Electors	73,498		Regis.Electors	70,448					

Deraniyagala									
2015			2010						
NAME	VOTES	%	NAME	VOTES	%				
Maithripala Sirisena	23,648	44.47%	Sarath Fonseka	16,461	35.67%				
Mahinda Rajapaksha	28,741	54.05%	Mahinda Rajapaksha	28,460	61.68%				
Rejected Votes	717	1.33%	Rejected Votes	398	0.86%				
Total Polled	53,889	80.91%	Total Polled	46,543	75.67%				
Regis.Electors	66,607		Regis.Electors	61,507					

			DIST	1 \ 1		RESL	<i>,</i>				
VANNI	DIS'	TRI	CT			ANURA	DH	APL	JRA DIS	TRIC	CT
2015			2010			2015			2010		
NAME	VOTES	%	NAME	VOTES	%	NAME	VOTES	%	NAME	VOTES	%
Maithripala Sirisena	141,417	78.47%	Sarath Fonseka	70,367	66.86%	Mahinda Rajapaksha	281,161	53.59%	Sarath Fonseka	143,761	31.94%
Mahinda Rajapaksha Rejected Votes	34,377 3,416	19.07% 1.86%	Mahinda Rajapaksha Rejected Votes	28,740 2,428	27.31% 2.25%	Maithripala Sirisena Rejected Votes	238,407 4,500	45.44% 0.85%	Mahinda Rajapaksha Rejected Votes	298,448 3,785	66.32% 0.83%
Total Polled	183,641	72.57%	Total Polled	107,680	40.33%	Total Polled	529,133	83.10%	Total Polled	453,823	78.35%
Regis.Electors	253,058		Regis.Electors	266,975		Regis.Electors Postal Votes	636,733		Regis.Electors	579,261	
Postal Votes Maithripala Sirisena	4,750	61.24%	Sarath Fonseka	2,018	51.14%	Maithripala Sirisena	23,032	53.72%	Sarath Fonseka	10,228	70.98%
Mahinda Rajapaksha	2,940	17.68%	Mahinda Rajapaksha	1,845	46.76%	Mahinda Rajapaksha	19,643	45.82%	Mahinda Rajapaksha	25,760	28.18%
BATTIC	CAL	OA	DISTRIC	T		POLON	NAI	RUV	VA DIST	RIC	T
2015			2010			2015			2010		
NAME	VOTES	%	NAME	VOTES	%	NAME	VOTES	%	NAME	VOTES	%
Maithripala Sirisena	209,422	81.62%	Sarath Fonseka	146,057	68.93%	Maithripala Sirisena	147,974	57.8%	Sarath Fonseka	75,026	33.62%
Mahinda Rajapaksha Rejected Votes	41,631 2580	16.22% 1%	Mahinda Rajapaksha Rejected Votes	55,663 4,396	26.27% 2.03%	Mahinda Rajapaksha Rejected Votes	105,640 1,790	41.27% 0.69%	Mahinda Rajapaksha Rejected Votes	144,889 1,472	64.92% 0.66%
Total Polled	259,166	70.97%	Total Polled	216,287	64.83%	Total Polled	257,786	83.94%	Total Polled	224,647	80.13%
Regis.Electors	365,167		Regis.Electors	333,644		Regis.Electors	307,125		Regis.Electors	280,337	
Postal Votes Maithripala Sirisena	6.016	80.55%	Sarath Fonseka	0.607	69.69%	Postal Votes Maithripala Sirisena	9,480	68.42%	Sarath Fonseka	4,057	28.74%
Mahinda Rajapaksha	6,816 1,605	18.97%	Mahinda Rajapaksha	3,637 1,491	28.57%	Mahinda Rajapaksha	4,309	31.10%	Mahinda Rajapaksha	9,971	70.64%
DIGAM	ADL	JLL	A DISTR	RICT		BADUL	LA	DIS	TRICT		
2015			2010			2015			2010		
NAME	VOTES	%	NAME	VOTES	%	NAME	VOTES	%	NAME	VOTES	%
Maithripala Sirisena	233,360	65.22%	Sarath Fonseka	153,105	49.94%	Maithripala Sirisena	249,524	49.21%	Sarath Fonseka	198,835	44.55%
Mahinda Rajapaksha	121,027	33.82%	Mahinda Rajapaksha	146,912	47.92%	Mahinda Rajapaksha	249,243	49.15%	Mahinda Rajapaksha	237,579	53.23%
Rejected Votes Total Polled	2,625 360,442	0.73% 77.39%	Rejected Votes Total Polled	2,912 309,474	0.94% 73.54%	Rejected Votes Total Polled	7,871 514,941	1.53% 82.99%	Rejected Votes Total Polled	6,083 452,377	1.34% 78.70%
Regis.Electors	465,757	11.03/6	Regis.Electors	420,835	73.3470	Regis.Electors	620,486	02.007	Regis.Electors	574,81	
Postal Votes	,.			120,000		Postal Votes			Occupilly Francisco		0.4.700/
Maithripala Sirisena Mahinda Rajapaksha	11,917 9,713	54.89% 44.74%	Sarath Fonseka Mahinda Rajapaksha	5,885 9,989	36.80% 62.47%	Maithripala Sirisena Mahinda Rajapaksha	13,031 13,115	49.62% 49.94%	Sarath Fonseka Mahinda Rajapaksha	8,056 14,998	34.76% 64.72%
TRINC	AMC	LE	E DISTR	ICT		MONE	RAG	ALA	A DISTR	ICT	
2015									2010		
2015	VOTES		2010	VOTES	%	2015 NAME	VOTES	%	2010 NAME	VOTES	%
2015 NAME Maithripala Sirisena	VOTES 140,338	% 71.84%		VOTES 87,661	% 54.09%	2015 NAME Mahinda Rajapaksha	172,745	61.45%	NAME Sarath Fonseka	66,803	29.10%
NAME Maithripala Sirisena Mahinda Rajapaksha	140,338 52,111	% 71.84% 26.67%	2010 NAME Sarath Fonseka Mahinda Rajapaksha	87,661 69,752	54.09% 43.04%	2015 NAME Mahinda Rajapaksha Maithripala Sirisena	172,745 105,276	61.45% 37.45%	NAME Sarath Fonseka Mahinda Rajapaksha	66,803 158,435	29.10% 69.01%
NAME Maithripala Sirisena Mahinda Rajapaksha Rejected Votes	140,338 52,111 1,805	% 71.84% 26.67% 0.92%	2010 NAME Sarath Fonseka Mahinda Rajapaksha Rejected Votes	87,661 69,752 2,432	54.09% 43.04% 1.48%	2015 NAME Mahinda Rajapaksha Maithripala Sirisena Rejected Votes	172,745 105,276 3,449	61.45%	NAME Sarath Fonseka	66,803 158,435 2,272	29.10%
NAME Maithripala Sirisena Mahinda Rajapaksha	140,338 52,111	% 71.84% 26.67%	2010 NAME Sarath Fonseka Mahinda Rajapaksha	87,661 69,752	54.09% 43.04%	2015 NAME Mahinda Rajapaksha Maithripala Sirisena Rejected Votes Total Polled Regis.Electors	172,745 105,276	61.45% 37.45% 1.21%	NAME Sarath Fonseka Mahinda Rajapaksha Rejected Votes	66,803 158,435	29.10% 69.01% 0.98%
NAME Maithripala Sirisena Mahinda Rajapaksha Rejected Votes Total Polled Regis.Electors Postal Votes	140,338 52,111 1,805 197,161	% 71.84% 26.67% 0.92% 76.76%	2010 NAME Sarath Fonseka Mahinda Rajapaksha Rejected Votes Total Polled Regis.Electors	87,661 69,752 2,432 164,504	54.09% 43.04% 1.48% 68.22%	2015 NAME Mahinda Rajapaksha Maithripala Sirisena Rejected Votes Total Polled Regis.Electors Postal Votes	172,745 105,276 3,449 284,565 339,797	61.45% 37.45% 1.21% 83.75%	NAME Sarath Fonseka Mahinda Rajapaksha Rejected Votes Total Polled Regis.Electors	66,803 158,435 2,272 231,856 300,642	29.10% 69.01% 0.98% 77.12%
NAME Maithripala Sirisena Mahinda Rajapaksha Rejected Votes Total Polled Regis.Electors Postal Votes Maithripala Sirisena	140,338 52,111 1,805 197,161 256,852 8,323	% 71.84% 26.67% 0.92% 76.76%	2010 NAME Sarath Fonseka Mahinda Rajapaksha Rejected Votes Total Polled Regis.Electors Sarath Fonseka	87,661 69,752 2,432 164,504 241,133	54.09% 43.04% 1.48% 68.22%	2015 NAME Mahinda Rajapaksha Maithripala Sirisena Rejected Votes Total Polled Regis.Electors Postal Votes Maithripala Sirisena	172,745 105,276 3,449 284,565 339,797	61.45% 37.45% 1.21% 83.75%	NAME Sarath Fonseka Mahinda Rajapaksha Rejected Votes Total Polled Regis.Electors Sarath Fonseka	66,803 158,435 2,272 231,856 300,642	29.10% 69.01% 0.98%
Maithripala Sirisena Mahinda Rajapaksha Rejected Votes Total Polled Regis.Electors Postal Votes Maithripala Sirisena Mahinda Rajapaksha	140,338 52,111 1,805 197,161 256,852 8,323 6,207	% 71.84% 26.67% 0.92% 76.76% 56.94% 42.46%	2010 NAME Sarath Fonseka Mahinda Rajapaksha Rejected Votes Total Polled Regis.Electors Sarath Fonseka Mahinda Rajapaksha	87,661 69,752 2,432 164,504 241,133 3,798 6,882	54.09% 43.04% 1.48% 68.22%	2015 NAME Mahinda Rajapaksha Maithripala Sirisena Rejected Votes Total Polled Regis.Electors Postal Votes Maithripala Sirisena Mahinda Rajapaksha	172,745 105,276 3,449 284,565 339,797 7,513 8,281	61.45% 37.45% 1.21% 83.75% 47.41% 52.26%	NAME Sarath Fonseka Mahinda Rajapaksha Rejected Votes Total Polled Regis.Electors Sarath Fonseka Mahinda Rajapaksha	66,803 158,435 2,272 231,856 300,642 3,795 8,871	29.10% 69.01% 0.98% 77.12%
Maithripala Sirisena Mahinda Rajapaksha Rejected Votes Total Polled Regis.Electors Postal Votes Maithripala Sirisena Mahinda Rajapaksha KURUN	140,338 52,111 1,805 197,161 256,852 8,323 6,207	% 71.84% 26.67% 0.92% 76.76% 56.94% 42.46%	2010 NAME Sarath Fonseka Mahinda Rajapaksha Rejected Votes Total Polled Regis.Electors Sarath Fonseka Mahinda Rajapaksha DISTR	87,661 69,752 2,432 164,504 241,133 3,798 6,882	54.09% 43.04% 1.48% 68.22%	2015 NAME Mahinda Rajapaksha Maithripala Sirisena Rejected Votes Total Polled Regis.Electors Postal Votes Maithripala Sirisena Mahinda Rajapaksha RATNA	172,745 105,276 3,449 284,565 339,797 7,513 8,281	61.45% 37.45% 1.21% 83.75% 47.41% 52.26%	NAME Sarath Fonseka Mahinda Rajapaksha Rejected Votes Total Polled Regis.Electors Sarath Fonseka Mahinda Rajapaksha DISTIRIC	66,803 158,435 2,272 231,856 300,642 3,795 8,871	29.10% 69.01% 0.98% 77.12%
Maithripala Sirisena Mahinda Rajapaksha Rejected Votes Total Polled Regis.Electors Postal Votes Maithripala Sirisena Mahinda Rajapaksha KURUN 2015	140,338 52,111 1,805 197,161 256,852 8,323 6,207	% 71.84% 26.67% 0.92% 76.76% 56.94% 42.46%	2010 NAME Sarath Fonseka Mahinda Rajapaksha Rejected Votes Total Polled Regis.Electors Sarath Fonseka Mahinda Rajapaksha DISTR 2010	87,661 69,752 2,432 164,504 241,133 3,798 6,882	54.09% 43.04% 1.48% 68.22% 63.73% 35.17%	2015 NAME Mahinda Rajapaksha Maithripala Sirisena Rejected Votes Total Polled Regis.Electors Postal Votes Maithripala Sirisena Mahinda Rajapaksha	172,745 105,276 3,449 284,565 339,797 7,513 8,281	61.45% 37.45% 1.21% 83.75% 47.41% 52.26%	NAME Sarath Fonseka Mahinda Rajapaksha Rejected Votes Total Polled Regis.Electors Sarath Fonseka Mahinda Rajapaksha	66,803 158,435 2,272 231,856 300,642 3,795 8,871	29.10% 69.01% 0.98% 77.12%
Maithripala Sirisena Mahinda Rajapaksha Rejected Votes Total Polled Regis.Electors Postal Votes Maithripala Sirisena Mahinda Rajapaksha KURUN 2015 NAME	140,338 52,111 1,805 197,161 256,852 8,323 6,207	% 71.84% 26.67% 0.92% 76.76% 56.94% 42.46%	2010 NAME Sarath Fonseka Mahinda Rajapaksha Rejected Votes Total Polled Regis.Electors Sarath Fonseka Mahinda Rajapaksha DISTR	87,661 69,752 2,432 164,504 241,133 3,798 6,882 CT	54.09% 43.04% 1.48% 68.22%	2015 NAME Mahinda Rajapaksha Maithripala Sirisena Rejected Votes Total Polled Regis.Electors Postal Votes Maithripala Sirisena Mahinda Rajapaksha RATNA 2015	172,745 105,276 3,449 284,565 339,797 7,513 8,281 PUI	61.45% 37.45% 1.21% 83.75% 47.41% 52.26%	NAME Sarath Fonseka Mahinda Rajapaksha Rejected Votes Total Polled Regis.Electors Sarath Fonseka Mahinda Rajapaksha DISTIRIC 2010	66,803 158,435 2,272 231,856 300,642 3,795 8,871	29.10% 69.01% 0.98% 77.12% 69.76% 29.84%
Maithripala Sirisena Mahinda Rajapaksha Rejected Votes Total Polled Regis.Electors Postal Votes Maithripala Sirisena Mahinda Rajapaksha KURUN 2015 NAME Mahinda Rajapaksha Maithripala Sirisena	140,338 52,111 1,805 197,161 256,852 8,323 6,207 VOTES 556,868 476,602	% 71.84% 26.67% 0.92% 76.76% 56.94% 42.46% % 53.46% 45.76%	2010 NAME Sarath Fonseka Mahinda Rajapaksha Rejected Votes Total Polled Regis.Electors Sarath Fonseka Mahinda Rajapaksha DISTR 2010 NAME Sarath Fonseka Mahinda Rajapaksha	87,661 69,752 2,432 164,504 241,133 3,798 6,882	54.09% 43.04% 1.48% 68.22% 63.73% 35.17% % 35.46% 63.08%	2015 NAME Mahinda Rajapaksha Maithripala Sirisena Rejected Votes Total Polled Regis.Electors Postal Votes Maithripala Sirisena Mahinda Rajapaksha RATNA 2015 NAME Maithripala Sirisena Mahinda Rajapaksha	172,745 105,276 3,449 284,565 339,797 7,513 8,281 PUI VOTES 379,053 292,514	61.45% 37.45% 1.21% 83.75% 47.41% 52.26% RA % 55.74% 43.01%	NAME Sarath Fonseka Mahinda Rajapaksha Rejected Votes Total Polled Regis.Electors Sarath Fonseka Mahinda Rajapaksha DISTIRIC 2010 NAME Sarath Fonseka Mahinda Rajapaksha	66,803 158,435 2,272 231,856 300,642 3,795 8,871 VOTES 203,566 377,734	29.10% 69.01% 0.98% 77.12% 69.76% 29.84%
Maithripala Sirisena Mahinda Rajapaksha Rejected Votes Total Polled Regis.Electors Postal Votes Maithripala Sirisena Mahinda Rajapaksha KURUN 2015 NAME Mahinda Rajapaksha Maithripala Sirisena Rejected Votes	140,338 52,111 1,805 197,161 256,852 8,323 6,207 VOTES 556,868 476,602 9,285	% 71.84% 26.67% 0.92% 76.76% 56.94% 42.46% % 53.46% 45.76% 0.88%	2010 NAME Sarath Fonseka Mahinda Rajapaksha Rejected Votes Total Polled Regis.Electors Sarath Fonseka Mahinda Rajapaksha DISTR 2010 NAME Sarath Fonseka Mahinda Rajapaksha Rejected Votes	87,661 69,752 2,432 164,504 241,133 3,798 6,882 CT VOTES 327,594 582,784 6,644	54.09% 43.04% 1.48% 68.22% 63.73% 35.17% % 35.46% 63.08% 0.71%	2015 NAME Mahinda Rajapaksha Maithripala Sirisena Rejected Votes Total Polled Regis.Electors Postal Votes Maithripala Sirisena Mahinda Rajapaksha RATNA 2015 NAME Maithripala Sirisena Mahinda Rajapaksha Rejected Votes	172,745 105,276 3,449 284,565 339,797 7,513 8,281 PUI VOTES 379,053 292,514 7,656	61.45% 37.45% 1.21% 83.75% 47.41% 52.26% RA % 55.74% 43.01% 1.11%	NAME Sarath Fonseka Mahinda Rajapaksha Rejected Votes Total Polled Regis.Electors Sarath Fonseka Mahinda Rajapaksha DISTRIC 2010 NAME Sarath Fonseka Mahinda Rajapaksha Rejected Votes	66,803 158,435 2,272 231,856 300,642 3,795 8,871 VOTES 203,566 377,734 4,430	29.10% 69.01% 0.98% 77.12% 69.76% 29.84% % 34.36% 63.76% 0.74%
Maithripala Sirisena Mahinda Rajapaksha Rejected Votes Total Polled Regis.Electors Postal Votes Maithripala Sirisena Mahinda Rajapaksha KURUN 2015 NAME Mahinda Rajapaksha Maithripala Sirisena Rejected Votes Total Polled	140,338 52,111 1,805 197,161 256,852 8,323 6,207 VOTES 556,868 476,602 9,285 1,050,909	% 71.84% 26.67% 0.92% 76.76% 56.94% 42.46% % 53.46% 45.76%	2010 NAME Sarath Fonseka Mahinda Rajapaksha Rejected Votes Total Polled Regis.Electors Sarath Fonseka Mahinda Rajapaksha DISTR 2010 NAME Sarath Fonseka Mahinda Rajapaksha Rejected Votes Total Polled	87,661 69,752 2,432 164,504 241,133 3,798 6,882 CT VOTES 327,594 582,784 6,644 930,537	54.09% 43.04% 1.48% 68.22% 63.73% 35.17% % 35.46% 63.08%	2015 NAME Mahinda Rajapaksha Maithripala Sirisena Rejected Votes Total Polled Regis.Electors Postal Votes Maithripala Sirisena Mahinda Rajapaksha RATNA 2015 NAME Maithripala Sirisena Mahinda Rajapaksha	172,745 105,276 3,449 284,565 339,797 7,513 8,281 PUI VOTES 379,053 292,514	61.45% 37.45% 1.21% 83.75% 47.41% 52.26% RA % 55.74% 43.01%	NAME Sarath Fonseka Mahinda Rajapaksha Rejected Votes Total Polled Regis.Electors Sarath Fonseka Mahinda Rajapaksha DISTIRIC 2010 NAME Sarath Fonseka Mahinda Rajapaksha	66,803 158,435 2,272 231,856 300,642 3,795 8,871 VOTES 203,566 377,734	29.10% 69.01% 0.98% 77.12% 69.76% 29.84%
Maithripala Sirisena Mahinda Rajapaksha Rejected Votes Total Polled Regis.Electors Postal Votes Maithripala Sirisena Mahinda Rajapaksha KURUN 2015 NAME Mahinda Rajapaksha Maithripala Sirisena Rejected Votes	140,338 52,111 1,805 197,161 256,852 8,323 6,207 VOTES 556,868 476,602 9,285	% 71.84% 26.67% 0.92% 76.76% 56.94% 42.46% % 53.46% 45.76% 0.88%	2010 NAME Sarath Fonseka Mahinda Rajapaksha Rejected Votes Total Polled Regis.Electors Sarath Fonseka Mahinda Rajapaksha DISTR 2010 NAME Sarath Fonseka Mahinda Rajapaksha Rejected Votes Total Polled Regis.Electors	87,661 69,752 2,432 164,504 241,133 3,798 6,882 CT VOTES 327,594 582,784 6,644	54.09% 43.04% 1.48% 68.22% 63.73% 35.17% % 35.46% 63.08% 0.71% 78.62%	2015 NAME Mahinda Rajapaksha Maithripala Sirisena Rejected Votes Total Polled Regis.Electors Postal Votes Maithripala Sirisena Mahinda Rajapaksha RATNA 2015 NAME Maithripala Sirisena Mahinda Rajapaksha Rejected Votes Total Polled Regis.Electors Postal Votes	172,745 105,276 3,449 284,565 339,797 7,513 8,281 PUI VOTES 379,053 292,514 7,656 687,740 810,082	61.45% 37.45% 1.21% 83.75% 47.41% 52.26% RA % 55.74% 43.01% 1.11% 84.9%	NAME Sarath Fonseka Mahinda Rajapaksha Rejected Votes Total Polled Regis.Electors Sarath Fonseka Mahinda Rajapaksha DISTRIC 2010 NAME Sarath Fonseka Mahinda Rajapaksha Rejected Votes Total Polled Regis.Electors	66,803 158,435 2,272 231,856 300,642 3,795 8,871 VOTES 203,566 377,734 4,430 596,856 734,651	29.10% 69.01% 0.98% 77.12% 69.76% 29.84% % 34.36% 63.76% 0.74% 81.24%
Maithripala Sirisena Mahinda Rajapaksha Rejected Votes Total Polled Regis.Electors Postal Votes Maithripala Sirisena Mahinda Rajapaksha KURUN 2015 NAME Mahinda Rajapaksha Maithripala Sirisena Rejected Votes Total Polled Regis.Electors Postal Votes Maithripala Sirisena	140,338 52,111 1,805 197,161 256,852 8,323 6,207 VOTES 556,868 476,602 9,285 1,050,909 1,266,443	% 71.84% 26.67% 0.92% 76.76% 56.94% 42.46% 42.46% 45.76% 0.88% 82.98%	2010 NAME Sarath Fonseka Mahinda Rajapaksha Rejected Votes Total Polled Regis.Electors Sarath Fonseka Mahinda Rajapaksha DISTR 2010 NAME Sarath Fonseka Mahinda Rajapaksha Rejected Votes Total Polled Regis.Electors Sarath Fonseka	87,661 69,752 2,432 164,504 241,133 3,798 6,882 CT VOTES 327,594 582,784 6,644 930,537 1,183,649	54.09% 43.04% 1.48% 68.22% 63.73% 35.17% % 35.46% 63.08% 0.71% 78.62%	2015 NAME Mahinda Rajapaksha Maithripala Sirisena Rejected Votes Total Polled Regis.Electors Postal Votes Maithripala Sirisena Mahinda Rajapaksha RATNA 2015 NAME Maithripala Sirisena Mahinda Rajapaksha Rejected Votes Total Polled Regis.Electors Postal Votes Maithripala Sirisena	172,745 105,276 3,449 284,565 339,797 7,513 8,281 PUI VOTES 379,053 292,514 7,656 687,740 810,082	61.45% 37.45% 1.21% 83.75% 47.41% 52.26% RA ** 55.74% 43.01% 1.11% 84.9%	NAME Sarath Fonseka Mahinda Rajapaksha Rejected Votes Total Polled Regis.Electors Sarath Fonseka Mahinda Rajapaksha DISTRIC 2010 NAME Sarath Fonseka Mahinda Rajapaksha Rejected Votes Total Polled Regis.Electors Sarath Fonseka	66,803 158,435 2,272 231,856 300,642 3,795 8,871 VOTES 203,566 377,734 4,430 596,856 734,651	29.10% 69.01% 0.98% 77.12% 69.76% 29.84% % 34.36% 63.76% 0.74% 81.24%
Maithripala Sirisena Mahinda Rajapaksha Rejected Votes Total Polled Regis.Electors Postal Votes Maithripala Sirisena Mahinda Rajapaksha KURUN 2015 NAME Mahinda Rajapaksha Maithripala Sirisena Rejected Votes Total Polled Regis.Electors Postal Votes Maithripala Sirisena Rejected Votes Total Polled Regis.Electors Postal Votes Maithripala Sirisena Mahinda Rajapaksha	140,338 52,111 1,805 197,161 256,852 8,323 6,207 VOTES 556,868 476,602 9,285 1,050,909 1,266,443 33,384 31,591	% 71.84% 26.67% 0.92% 76.76% 56.94% 42.46% 42.46% 45.76% 0.88% 82.98% 51.22% 48.47%	2010 NAME Sarath Fonseka Mahinda Rajapaksha Rejected Votes Total Polled Regis.Electors Sarath Fonseka Mahinda Rajapaksha DISTR 2010 NAME Sarath Fonseka Mahinda Rajapaksha Rejected Votes Total Polled Regis.Electors Sarath Fonseka Mahinda Rajapaksha Rejected Votes Total Polled Regis.Electors Sarath Fonseka Mahinda Rajapaksha	87,661 69,752 2,432 164,504 241,133 3,798 6,882 CT VOTES 327,594 582,784 6,644 930,537 1,183,649	54.09% 43.04% 1.48% 68.22% 63.73% 35.17% % 35.46% 63.08% 0.71% 78.62%	2015 NAME Mahinda Rajapaksha Maithripala Sirisena Rejected Votes Total Polled Regis.Electors Postal Votes Maithripala Sirisena Mahinda Rajapaksha RATNA 2015 NAME Maithripala Sirisena Mahinda Rajapaksha Rejected Votes Total Polled Regis.Electors Postal Votes Maithripala Sirisena Mahinda Rajapaksha Rejected Votes Total Polled Regis.Electors Postal Votes Maithripala Sirisena Mahinda Rajapaksha	172,745 105,276 3,449 284,565 339,797 7,513 8,281 PUI VOTES 379,053 292,514 7,656 687,740 810,082 9,053 11,864	61.45% 37.45% 1.21% 83.75% 47.41% 52.26% RA % 55.74% 43.01% 1.11% 84.9% 43.16% 56.56%	NAME Sarath Fonseka Mahinda Rajapaksha Rejected Votes Total Polled Regis.Electors Sarath Fonseka Mahinda Rajapaksha DISTIRIC 2010 NAME Sarath Fonseka Mahinda Rajapaksha Rejected Votes Total Polled Regis.Electors Sarath Fonseka Mahinda Rajapaksha Rejected Votes Total Polled Regis.Electors	66,803 158,435 2,272 231,856 300,642 3,795 8,871 VOTES 203,566 377,734 4,430 596,856 734,651	29.10% 69.01% 0.98% 77.12% 69.76% 29.84% % 34.36% 63.76% 0.74% 81.24%
Maithripala Sirisena Mahinda Rajapaksha Rejected Votes Total Polled Regis.Electors Postal Votes Maithripala Sirisena Mahinda Rajapaksha KURUN 2015 NAME Mahinda Rajapaksha Maithripala Sirisena Rejected Votes Total Polled Regis.Electors Postal Votes Maithripala Sirisena Mahinda Rajapaksha PUTTA	140,338 52,111 1,805 197,161 256,852 8,323 6,207 VOTES 556,868 476,602 9,285 1,050,909 1,266,443 33,384 31,591	% 71.84% 26.67% 0.92% 76.76% 56.94% 42.46% 42.46% 45.76% 0.88% 82.98% 51.22% 48.47%	2010 NAME Sarath Fonseka Mahinda Rajapaksha Rejected Votes Total Polled Regis.Electors Sarath Fonseka Mahinda Rajapaksha DISTR 2010 NAME Sarath Fonseka Mahinda Rajapaksha Rejected Votes Total Polled Regis.Electors Sarath Fonseka Mahinda Rajapaksha Rejected Votes Total Polled Regis.Electors Sarath Fonseka Mahinda Rajapaksha STRICT	87,661 69,752 2,432 164,504 241,133 3,798 6,882 CT VOTES 327,594 582,784 6,644 930,537 1,183,649	54.09% 43.04% 1.48% 68.22% 63.73% 35.17% % 35.46% 63.08% 0.71% 78.62%	ATNA Maithripala Sirisena Rejected Votes Total Polled Regis.Electors Postal Votes Maithripala Sirisena Mahinda Rajapaksha RATNA 2015 NAME Maithripala Sirisena Mahinda Rajapaksha Rejected Votes Total Polled Regis.Electors Postal Votes Total Polled Regis.Electors Postal Votes Maithripala Sirisena Mahinda Rajapaksha Rejected Votes Total Polled Regis.Electors Postal Votes Maithripala Sirisena Mahinda Rajapaksha KEGAL	172,745 105,276 3,449 284,565 339,797 7,513 8,281 PUI VOTES 379,053 292,514 7,656 687,740 810,082 9,053 11,864	61.45% 37.45% 1.21% 83.75% 47.41% 52.26% RA % 55.74% 43.01% 1.11% 84.9% 43.16% 56.56%	NAME Sarath Fonseka Mahinda Rajapaksha Rejected Votes Total Polled Regis.Electors Sarath Fonseka Mahinda Rajapaksha DISTRIC 2010 NAME Sarath Fonseka Mahinda Rajapaksha Rejected Votes Total Polled Regis.Electors Sarath Fonseka Mahinda Rajapaksha TRICT	66,803 158,435 2,272 231,856 300,642 3,795 8,871 VOTES 203,566 377,734 4,430 596,856 734,651	29.10% 69.01% 0.98% 77.12% 69.76% 29.84% % 34.36% 63.76% 0.74% 81.24%
Maithripala Sirisena Mahinda Rajapaksha Rejected Votes Total Polled Regis.Electors Postal Votes Maithripala Sirisena Mahinda Rajapaksha KURUN 2015 NAME Mahinda Rajapaksha Maithripala Sirisena Rejected Votes Total Polled Regis.Electors Postal Votes Maithripala Sirisena Mahinda Rajapaksha PUTTA 2015	140,338 52,111 1,805 197,161 256,852 8,323 6,207 VOTES 556,868 476,602 9,285 1,050,909 1,266,443 33,384 31,591	% 71.84% 26.67% 0.92% 76.76% 56.94% 42.46% 42.46% 45.76% 0.88% 82.98% 51.22% 48.47%	2010 NAME Sarath Fonseka Mahinda Rajapaksha Rejected Votes Total Polled Regis.Electors Sarath Fonseka Mahinda Rajapaksha DISTR 2010 NAME Sarath Fonseka Mahinda Rajapaksha Rejected Votes Total Polled Regis.Electors Sarath Fonseka Mahinda Rajapaksha Rejected Votes Total Polled Regis.Electors Sarath Fonseka Mahinda Rajapaksha STRICT 2010	87,661 69,752 2,432 164,504 241,133 3,798 6,882 CT VOTES 327,594 582,784 6,644 930,537 1,183,649 14,673 31,379	\$4.09% 43.04% 1.48% 68.22% 63.73% 35.17% % 35.46% 63.08% 0.71% 78.62% 31.76% 67.91%	2015 NAME Mahinda Rajapaksha Maithripala Sirisena Rejected Votes Total Polled Regis.Electors Postal Votes Maithripala Sirisena Mahinda Rajapaksha RATNA 2015 NAME Maithripala Sirisena Mahinda Rajapaksha Rejected Votes Total Polled Regis.Electors Postal Votes Maithripala Sirisena Mahinda Rajapaksha Rejected Votes Total Polled Regis.Electors Postal Votes Maithripala Sirisena Mahinda Rajapaksha KEGAL 2015	172,745 105,276 3,449 284,565 339,797 7,513 8,281 PUI VOTES 379,053 292,514 7,656 687,740 810,082 9,053 11,864	% 55.74% 43.01% 1.11% 84.9%	NAME Sarath Fonseka Mahinda Rajapaksha Rejected Votes Total Polled Regis.Electors Sarath Fonseka Mahinda Rajapaksha DISTIRIC 2010 NAME Sarath Fonseka Mahinda Rajapaksha Rejected Votes Total Polled Regis.Electors Sarath Fonseka Mahinda Rajapaksha Rejected Votes Total Polled Regis.Electors Sarath Fonseka Mahinda Rajapaksha IRICT 2010	66,803 158,435 2,272 231,856 300,642 3,795 8,871 VOTES 203,566 377,734 4,430 596,856 734,651 4,143 9,458	29.10% 69.01% 0.98% 77.12% 69.76% 29.84% % 34.36% 63.76% 0.74% 81.24%
Maithripala Sirisena Mahinda Rajapaksha Rejected Votes Total Polled Regis.Electors Postal Votes Maithripala Sirisena Mahinda Rajapaksha KURUN 2015 NAME Mahinda Rajapaksha Maithripala Sirisena Rejected Votes Total Polled Regis.Electors Postal Votes Maithripala Sirisena Rejected Votes Total Polled Regis.Electors Postal Votes Maithripala Sirisena Mahinda Rajapaksha PUTTA 2015 NAME	140,338 52,111 1,805 197,161 256,852 8,323 6,207 VOTES 556,868 476,602 9,285 1,050,909 1,266,443 33,384 31,591 LAN	% 71.84% 26.67% 0.92% 76.76% 56.94% 42.46% 42.46% 45.76% 0.88% 82.98% 51.22% 48.47%	2010 NAME Sarath Fonseka Mahinda Rajapaksha Rejected Votes Total Polled Regis.Electors Sarath Fonseka Mahinda Rajapaksha DISTR 2010 NAME Sarath Fonseka Mahinda Rajapaksha Rejected Votes Total Polled Regis.Electors Sarath Fonseka Mahinda Rajapaksha Rejected Votes Total Polled Regis.Electors Sarath Fonseka Mahinda Rajapaksha STRICT 2010 NAME	87,661 69,752 2,432 164,504 241,133 3,798 6,882 CT VOTES 327,594 582,784 6,644 930,537 1,183,649 14,673 31,379	\$4.09% 43.04% 1.48% 68.22% 63.73% 35.17% % 35.46% 63.08% 0.71% 78.62% 31.76% 67.91%	2015 NAME Mahinda Rajapaksha Maithripala Sirisena Rejected Votes Total Polled Regis.Electors Postal Votes Maithripala Sirisena Mahinda Rajapaksha RATNA 2015 NAME Maithripala Sirisena Mahinda Rajapaksha Rejected Votes Total Polled Regis.Electors Postal Votes Maithripala Sirisena Mahinda Rajapaksha Rejected Votes Total Polled Regis.Electors Postal Votes Maithripala Sirisena Mahinda Rajapaksha KEGAL 2015 NAME	172,745 105,276 3,449 284,565 339,797 7,513 8,281 PUI VOTES 379,053 292,514 7,656 687,740 810,082 9,053 11,864 VOTES	% 55.74% 43.01% 56.56% % % %	NAME Sarath Fonseka Mahinda Rajapaksha Rejected Votes Total Polled Regis.Electors Sarath Fonseka Mahinda Rajapaksha DISTIRIC 2010 NAME Sarath Fonseka Mahinda Rajapaksha Rejected Votes Total Polled Regis.Electors Sarath Fonseka Mahinda Rajapaksha Rejected Votes Total Polled Regis.Electors Sarath Fonseka Mahinda Rajapaksha TRICT 2010 NAME	66,803 158,435 2,272 231,856 300,642 3,795 8,871 VOTES 203,566 377,734 4,430 596,856 734,651 4,143 9,458	29.10% 69.01% 0.98% 77.12% 69.76% 29.84% % 34.36% 63.76% 0.74% 81.24%
Maithripala Sirisena Mahinda Rajapaksha Rejected Votes Total Polled Regis.Electors Postal Votes Maithripala Sirisena Mahinda Rajapaksha KURUN 2015 NAME Mahinda Rajapaksha Maithripala Sirisena Rejected Votes Total Polled Regis.Electors Postal Votes Maithripala Sirisena Rejected Votes Total Polled Regis.Electors Postal Votes Maithripala Sirisena Mahinda Rajapaksha PUTTA 2015 NAME Maithripala Sirisena	140,338 52,111 1,805 197,161 256,852 8,323 6,207 VOTES 556,868 476,602 9,285 1,050,909 1,266,443 33,384 31,591 LAN VOTES 202,073	% 71.84% 26.67% 0.92% 76.76% 56.94% 42.46% 42.46% 45.76% 0.88% 82.98% 51.22% 48.47% 7 D	2010 NAME Sarath Fonseka Mahinda Rajapaksha Rejected Votes Total Polled Regis.Electors Sarath Fonseka Mahinda Rajapaksha DISTR 2010 NAME Sarath Fonseka Mahinda Rajapaksha Rejected Votes Total Polled Regis.Electors Sarath Fonseka Mahinda Rajapaksha Rejected Votes Total Polled Regis.Electors Sarath Fonseka Mahinda Rajapaksha STRICT 2010 NAME Sarath Fonseka	87,661 69,752 2,432 164,504 241,133 3,798 6,882 CT VOTES 327,594 582,784 6,644 930,537 1,183,649 14,673 31,379 VOTES	\$4.09% 43.04% 1.48% 68.22% 63.73% 35.17% % 35.46% 63.08% 0.71% 78.62% 31.76% 67.91%	2015 NAME Mahinda Rajapaksha Maithripala Sirisena Rejected Votes Total Polled Regis.Electors Postal Votes Maithripala Sirisena Mahinda Rajapaksha RATNA 2015 NAME Maithripala Sirisena Mahinda Rajapaksha Rejected Votes Total Polled Regis.Electors Postal Votes Maithripala Sirisena Mahinda Rajapaksha Rejected Votes Total Polled Regis.Electors Postal Votes Maithripala Sirisena Mahinda Rajapaksha KEGAL 2015	172,745 105,276 3,449 284,565 339,797 7,513 8,281 PUI VOTES 379,053 292,514 7,656 687,740 810,082 9,053 11,864	% 55.74% 43.01% 1.11% 84.9%	NAME Sarath Fonseka Mahinda Rajapaksha Rejected Votes Total Polled Regis.Electors Sarath Fonseka Mahinda Rajapaksha DISTIRIC 2010 NAME Sarath Fonseka Mahinda Rajapaksha Rejected Votes Total Polled Regis.Electors Sarath Fonseka Mahinda Rajapaksha Rejected Votes Total Polled Regis.Electors Sarath Fonseka Mahinda Rajapaksha IRICT 2010	66,803 158,435 2,272 231,856 300,642 3,795 8,871 VOTES 203,566 377,734 4,430 596,856 734,651 4,143 9,458	29.10% 69.01% 0.98% 77.12% 69.76% 29.84% % 34.36% 63.76% 0.74% 81.24%
Maithripala Sirisena Mahinda Rajapaksha Rejected Votes Total Polled Regis.Electors Postal Votes Maithripala Sirisena Mahinda Rajapaksha KURUN 2015 NAME Mahinda Rajapaksha Maithripala Sirisena Rejected Votes Total Polled Regis.Electors Postal Votes Maithripala Sirisena Rejected Votes Total Polled Regis.Electors Postal Votes Maithripala Sirisena Mahinda Rajapaksha PUTTA 2015 NAME Maithripala Sirisena Mahinda Rajapaksha Rejected Votes	140,338 52,111 1,805 197,161 256,852 8,323 6,207 VOTES 556,868 476,602 9,285 1,050,909 1,266,443 33,384 31,591 LAN VOTES 202,073 197,751 4,300	% 71.84% 26.67% 0.92% 76.76% 56.94% 42.46% \$ 53.46% 45.76% 0.88% 82.98% 51.22% 48.47% \$ 50.04% 48.97% 1.05%	2010 NAME Sarath Fonseka Mahinda Rajapaksha Rejected Votes Total Polled Regis.Electors Sarath Fonseka Mahinda Rajapaksha DISTR 2010 NAME Sarath Fonseka Mahinda Rajapaksha Rejected Votes Total Polled Regis.Electors Sarath Fonseka Mahinda Rajapaksha Rejected Votes Total Polled Regis.Electors Sarath Fonseka Mahinda Rajapaksha STRICT 2010 NAME Sarath Fonseka Mahinda Rajapaksha Rejected Votes	87,661 69,752 2,432 164,504 241,133 3,798 6,882 CT VOTES 327,594 582,784 6,644 930,537 1,183,649 14,673 31,379	\$4.09% 43.04% 1.48% 68.22% 63.73% 35.17% % 35.46% 63.08% 0.71% 78.62% 31.76% 67.91% % 39.59% 58.70% 0.83%	2015 NAME Mahinda Rajapaksha Maithripala Sirisena Rejected Votes Total Polled Regis.Electors Postal Votes Maithripala Sirisena Mahinda Rajapaksha RATNA 2015 NAME Maithripala Sirisena Mahinda Rajapaksha Rejected Votes Total Polled Regis.Electors Postal Votes Maithripala Sirisena Mahinda Rajapaksha Rejected Votes Total Polled Regis.Electors Postal Votes Maithripala Sirisena Mahinda Rajapaksha KEGAL 2015 NAME Mahinda Rajapaksha Maithripala Sirisena Rejected Votes	172,745 105,276 3,449 284,565 339,797 7,513 8,281 PUI VOTES 379,053 292,514 7,656 687,740 810,082 9,053 11,864 LE VOTES 278,130 252,533 6,515	% 55.74% 43.01% 56.56% % 51.82% 47.05% 1.2%	NAME Sarath Fonseka Mahinda Rajapaksha Rejected Votes Total Polled Regis.Electors Sarath Fonseka Mahinda Rajapaksha DISTIRIC 2010 NAME Sarath Fonseka Mahinda Rajapaksha Rejected Votes Total Polled Regis.Electors Sarath Fonseka Mahinda Rajapaksha Rejected Votes Total Polled Regis.Electors Sarath Fonseka Mahinda Rajapaksha IRICT 2010 NAME Sarath Fonseka Mahinda Rajapaksha Rejected Votes	66,803 158,435 2,272 231,856 300,642 3,795 8,871 VOTES 203,566 377,734 4,430 596,856 734,651 4,143 9,458 VOTES 174,877 296,639 3,604	29.10% 69.01% 0.98% 77.12% 69.76% 29.84% % 34.36% 63.76% 0.74% 81.24% 30.37% 69.33%
Maithripala Sirisena Mahinda Rajapaksha Rejected Votes Total Polled Regis.Electors Postal Votes Maithripala Sirisena Mahinda Rajapaksha KURUN 2015 NAME Mahinda Rajapaksha Maithripala Sirisena Rejected Votes Total Polled Regis.Electors Postal Votes Maithripala Sirisena Rejected Votes Total Polled Regis.Electors Postal Votes Maithripala Sirisena Mahinda Rajapaksha PUTTA 2015 NAME Maithripala Sirisena Mahinda Rajapaksha Rejected Votes Total Polled	140,338 52,111 1,805 197,161 256,852 8,323 6,207 VOTES 556,868 476,602 9,285 1,050,909 1,266,443 33,384 31,591 LAN VOTES 202,073 197,751 4,300 408,150	% 71.84% 26.67% 0.92% 76.76% 56.94% 42.46% 42.46% 45.76% 0.88% 82.98% 51.22% 48.47% % 50.04% 48.97%	2010 NAME Sarath Fonseka Mahinda Rajapaksha Rejected Votes Total Polled Regis.Electors Sarath Fonseka Mahinda Rajapaksha DISTR 2010 NAME Sarath Fonseka Mahinda Rajapaksha Rejected Votes Total Polled Regis.Electors Sarath Fonseka Mahinda Rajapaksha Rejected Votes Total Polled Regis.Electors Sarath Fonseka Mahinda Rajapaksha STRICT 2010 NAME Sarath Fonseka Mahinda Rajapaksha Rejected Votes Total Polled	87,661 69,752 2,432 164,504 241,133 3,798 6,882 CT VOTES 327,594 582,784 6,644 930,537 1,183,649 14,673 31,379 VOTES 136,233 201,981 2,886 346,999	\$4.09% 43.04% 1.48% 68.22% 63.73% 35.17% % 35.46% 63.08% 0.71% 78.62% 31.76% 67.91% % 39.59% 58.70%	2015 NAME Mahinda Rajapaksha Maithripala Sirisena Rejected Votes Total Polled Regis.Electors Postal Votes Maithripala Sirisena Mahinda Rajapaksha RATNA 2015 NAME Maithripala Sirisena Mahinda Rajapaksha Rejected Votes Total Polled Regis.Electors Postal Votes Maithripala Sirisena Mahinda Rajapaksha Rejected Votes Total Polled Regis.Electors Postal Votes Maithripala Sirisena Mahinda Rajapaksha KEGAL 2015 NAME Mahinda Rajapaksha Maithripala Sirisena Rejected Votes Total Polled	172,745 105,276 3,449 284,565 339,797 7,513 8,281 PUI VOTES 379,053 292,514 7,656 687,740 810,082 9,053 11,864 LE VOTES 278,130 252,533 6,515 543,286	% 55.74% 43.01% 1.11% 84.9% 43.16% 56.56% % 51.82% 47.05%	NAME Sarath Fonseka Mahinda Rajapaksha Rejected Votes Total Polled Regis.Electors Sarath Fonseka Mahinda Rajapaksha DISTIRIC 2010 NAME Sarath Fonseka Mahinda Rajapaksha Rejected Votes Total Polled Regis.Electors Sarath Fonseka Mahinda Rajapaksha Rejected Votes Total Polled Regis.Electors Sarath Fonseka Mahinda Rajapaksha IRICT 2010 NAME Sarath Fonseka Mahinda Rajapaksha Rejected Votes Total Polled	66,803 158,435 2,272 231,856 300,642 3,795 8,871 VOTES 203,566 377,734 4,430 596,856 734,651 4,143 9,458 VOTES 174,877 296,639 3,604 483,568	29.10% 69.01% 0.98% 77.12% 69.76% 29.84% % 34.36% 63.76% 0.74% 81.24% 30.37% 69.33%
Maithripala Sirisena Mahinda Rajapaksha Rejected Votes Total Polled Regis.Electors Postal Votes Maithripala Sirisena Mahinda Rajapaksha KURUN 2015 NAME Mahinda Rajapaksha Maithripala Sirisena Rejected Votes Total Polled Regis.Electors Postal Votes Maithripala Sirisena Mahinda Rajapaksha PUTTA 2015 NAME Maithripala Sirisena Mahinda Rajapaksha PUTTA 2016 Regis.Electors Postal Votes Maithripala Sirisena Mahinda Rajapaksha PUTTA 2016 Rajapaksha Rejected Votes Total Polled Regis.Electors	140,338 52,111 1,805 197,161 256,852 8,323 6,207 VOTES 556,868 476,602 9,285 1,050,909 1,266,443 33,384 31,591 LAN VOTES 202,073 197,751 4,300	% 71.84% 26.67% 0.92% 76.76% 56.94% 42.46% \$ 53.46% 45.76% 0.88% 82.98% 51.22% 48.47% \$ 50.04% 48.97% 1.05%	2010 NAME Sarath Fonseka Mahinda Rajapaksha Rejected Votes Total Polled Regis.Electors Sarath Fonseka Mahinda Rajapaksha DISTR 2010 NAME Sarath Fonseka Mahinda Rajapaksha Rejected Votes Total Polled Regis.Electors Sarath Fonseka Mahinda Rajapaksha Rejected Votes Total Polled Regis.Electors Sarath Fonseka Mahinda Rajapaksha STRICT 2010 NAME Sarath Fonseka Mahinda Rajapaksha Rejected Votes	87,661 69,752 2,432 164,504 241,133 3,798 6,882 CT VOTES 327,594 582,784 6,644 930,537 1,183,649 14,673 31,379 VOTES	\$4.09% 43.04% 1.48% 68.22% 63.73% 35.17% % 35.46% 63.08% 0.71% 78.62% 31.76% 67.91% % 39.59% 58.70% 0.83%	2015 NAME Mahinda Rajapaksha Maithripala Sirisena Rejected Votes Total Polled Regis.Electors Postal Votes Maithripala Sirisena Mahinda Rajapaksha RATNA 2015 NAME Maithripala Sirisena Mahinda Rajapaksha Rejected Votes Total Polled Regis.Electors Postal Votes Maithripala Sirisena Mahinda Rajapaksha Rejected Votes Total Polled Regis.Electors Postal Votes Maithripala Sirisena Mahinda Rajapaksha KEGAL 2015 NAME Mahinda Rajapaksha Maithripala Sirisena Rejected Votes	172,745 105,276 3,449 284,565 339,797 7,513 8,281 PUI VOTES 379,053 292,514 7,656 687,740 810,082 9,053 11,864 LE VOTES 278,130 252,533 6,515	% 55.74% 43.01% 56.56% % 51.82% 47.05% 1.2%	NAME Sarath Fonseka Mahinda Rajapaksha Rejected Votes Total Polled Regis.Electors Sarath Fonseka Mahinda Rajapaksha DISTIRIC 2010 NAME Sarath Fonseka Mahinda Rajapaksha Rejected Votes Total Polled Regis.Electors Sarath Fonseka Mahinda Rajapaksha Rejected Votes Total Polled Regis.Electors Sarath Fonseka Mahinda Rajapaksha IRICT 2010 NAME Sarath Fonseka Mahinda Rajapaksha Rejected Votes	66,803 158,435 2,272 231,856 300,642 3,795 8,871 VOTES 203,566 377,734 4,430 596,856 734,651 4,143 9,458 VOTES 174,877 296,639 3,604	29.10% 69.01% 0.98% 77.12% 69.76% 29.84% % 34.36% 63.76% 0.74% 81.24% 30.37% 69.33% % 36.44% 61.80% 0.75% 78.76%
Maithripala Sirisena Mahinda Rajapaksha Rejected Votes Total Polled Regis.Electors Postal Votes Maithripala Sirisena Mahinda Rajapaksha KURUN 2015 NAME Mahinda Rajapaksha Maithripala Sirisena Rejected Votes Total Polled Regis.Electors Postal Votes Maithripala Sirisena Rejected Votes Total Polled Regis.Electors Postal Votes Maithripala Sirisena Mahinda Rajapaksha PUTTA 2015 NAME Maithripala Sirisena Mahinda Rajapaksha Rejected Votes Total Polled	140,338 52,111 1,805 197,161 256,852 8,323 6,207 VOTES 556,868 476,602 9,285 1,050,909 1,266,443 33,384 31,591 LAN VOTES 202,073 197,751 4,300 408,150	% 71.84% 26.67% 0.92% 76.76% 56.94% 42.46% \$ 53.46% 45.76% 0.88% 82.98% 51.22% 48.47% \$ 50.04% 48.97% 1.05%	2010 NAME Sarath Fonseka Mahinda Rajapaksha Rejected Votes Total Polled Regis.Electors Sarath Fonseka Mahinda Rajapaksha DISTR 2010 NAME Sarath Fonseka Mahinda Rajapaksha Rejected Votes Total Polled Regis.Electors Sarath Fonseka Mahinda Rajapaksha Rejected Votes Total Polled Regis.Electors Sarath Fonseka Mahinda Rajapaksha STRICT 2010 NAME Sarath Fonseka Mahinda Rajapaksha Rejected Votes Total Polled	87,661 69,752 2,432 164,504 241,133 3,798 6,882 CT VOTES 327,594 582,784 6,644 930,537 1,183,649 14,673 31,379 VOTES 136,233 201,981 2,886 346,999	\$4.09% 43.04% 1.48% 68.22% 63.73% 35.17% % 35.46% 63.08% 0.71% 78.62% 31.76% 67.91% % 39.59% 58.70% 0.83%	2015 NAME Mahinda Rajapaksha Maithripala Sirisena Rejected Votes Total Polled Regis.Electors Postal Votes Maithripala Sirisena Mahinda Rajapaksha RATNA 2015 NAME Maithripala Sirisena Mahinda Rajapaksha Rejected Votes Total Polled Regis.Electors Postal Votes Maithripala Sirisena Mahinda Rajapaksha Rejected Votes Total Polled Regis.Electors Postal Votes Maithripala Sirisena Mahinda Rajapaksha KEGAL 2015 NAME Mahinda Rajapaksha Maithripala Sirisena Rejected Votes Total Polled Regis.Electors	172,745 105,276 3,449 284,565 339,797 7,513 8,281 PUI VOTES 379,053 292,514 7,656 687,740 810,082 9,053 11,864 LE VOTES 278,130 252,533 6,515 543,286	% 55.74% 43.01% 56.56% % 51.82% 47.05% 1.2%	NAME Sarath Fonseka Mahinda Rajapaksha Rejected Votes Total Polled Regis.Electors Sarath Fonseka Mahinda Rajapaksha DISTIRIC 2010 NAME Sarath Fonseka Mahinda Rajapaksha Rejected Votes Total Polled Regis.Electors Sarath Fonseka Mahinda Rajapaksha Rejected Votes Total Polled Regis.Electors Sarath Fonseka Mahinda Rajapaksha IRICT 2010 NAME Sarath Fonseka Mahinda Rajapaksha Rejected Votes Total Polled	66,803 158,435 2,272 231,856 300,642 3,795 8,871 VOTES 203,566 377,734 4,430 596,856 734,651 4,143 9,458 VOTES 174,877 296,639 3,604 483,568	29.10% 69.01% 0.98% 77.12% 69.76% 29.84% % 34.36% 63.76% 0.74% 81.24% 30.37% 69.33%

DISTRICT RESULTS

Maithripala Sirisena	ВО	פוח	TDIOT		
NAME V Maithripala Sirisena			SIRICI		
NAME V Maithripala Sirisena			2010		
Maithripala Sirisena	OTES	%	NAME	VOTES	%
	725,073	55.93%	Sarath Fonseka	533,022	45.90
mariiraa rajapanona	562,614	43.40%	Mahinda Rajapaksha	614,740	52.93
Rejected Votes	15,334	1.17%	Rejected Votes	11,394	0.97
	311,694	82.67%	Total Polled	1,172,776	77.06
	586,598	02.07 /0	Regis.Electors	1,521,854	77.00
Postal Votes	,500,550		r togio: Eloctoro	1,021,004	
Maithripala Sirisena	12,160	48.42%	Sarath Fonseka	6,897	36.16
Mahinda Rajapaksha	12,856	51.19%	Mahinda Rajapaksha	12,119	63.54
GAMPA	HA	DIS	TRICT		
2015			2010		
	OTES	%	NAME	VOTES	%
_	669,007	49.83%	Sarath Fonseka	434,506	37.28
	664,347	49.49%	Mahinda Rajapaksha	718,716	61.66
Rejected Votes	14,647	1.08%	Rejected Votes	8,960	0.76
	357,143	82.88%	Total Polled	1,174,608	79.66
	637,537	02.0070	Regis.Electors	1,474,464	70.00
Postal Votes	,007,007		9	, ,	
Maithripala Sirisena	20,386	49.93%	Sarath Fonseka	9,698	31.96
Mahinda Rajapaksha	20,296	49.71%	Mahinda Rajapaksha	20,528	67.65
KALUT	AR	A D	ISTRICT		
2015			2010		
NAME V	OTES	%	NAME	VOTES	%
	395,890	52.65%	Sarath Fonseka	231,807	35.43
	349,404	46.46%	Mahinda Rajapaksha	412,562	63.06
iviaithripala Sirisena	8,381	1.1%	Rejected Votes	4,541	0.69
Rejected Votes	760,365	84./3%	Total Polled	658.790	81.01
Rejected Votes Total Polled	760,365 897,349	84.73%	Total Polled Regis.Electors	658,790 813,233	81.01
Rejected Votes Total Polled Regis.Electors		84.73%		658,790 813,233	81.01
Rejected Votes Total Polled Regis.Electors	897,349	46.46%		813,233	
Rejected Votes Total Polled Regis Electors Postal Votes			Regis.Electors		30.98 68.68
Rejected Votes Total Polled Regis.Electors Postal Votes Maithripala Sirisena	12,962 14,830	46.46% 53.15%	Regis.Electors Sarath Fonseka Mahinda Rajapaksha	813,233 6,177	30.98
Rejected Votes Total Polled Regis.Electors Postal Votes Maithripala Sirisena Mahinda Rajapaksha	12,962 14,830	46.46% 53.15%	Regis.Electors Sarath Fonseka Mahinda Rajapaksha	813,233 6,177	30.98
Rejected Votes Total Polled Regis.Electors Postal Votes Maithripala Sirisena Mahinda Rajapaksha KANDY 2015	12,962 14,830	46.46% 53.15%	Regis.Electors Sarath Fonseka Mahinda Rajapaksha	813,233 6,177	30.98
Rejected Votes Total Polled Regis.Electors Postal Votes Maithripala Sirisena Mahinda Rajapaksha KANDY 2015 NAME V	12,962 14,830	46.46% 53.15%	Regis.Electors Sarath Fonseka Mahinda Rajapaksha CT 2010	6,177 13,695 VOTES	30.98 68.68 %
Rejected Votes Total Polled Regis. Electors Postal Votes Maithripala Sirisena Mahinda Rajapaksha KANDY 2015 NAME V Maithripala Sirisena	12,962 14,830 DIS	46.46% 53.15% TR	Regis.Electors Sarath Fonseka Mahinda Rajapaksha CT 2010 NAME	6,177 13,695	30.98 68.68

NAME	VOTES	%	NAME	VOTES	%
Maithripala Sirisena	466,994	54.56%	Sarath Fonseka	329,492	43.89%
Mahinda Rajapaksha	378,585	44.23%	Mahinda Rajapaksha	406,636	54.16%
Rejected Votes	10,993	1.27%	Rejected Votes	8,700	1.15%
Total Polled	866,901	82.63%	Total Polled	759,486	78.26%
Regis.Electors	1,049,160		Regis.Electors	970,456	
Postal Votes					
Maithripala Sirisena	19,100	51.47%	Sarath Fonseka	10,025	33.07%
Mahinda Rajapaksha	17,880	48.18%	Mahinda Rajapaksha	20,184	66.57%
MATAL	ED	ICT	PICT		
	.L <i>U</i>				
2015	_L D		2010		
	VOTES	%		VOTES	%
2015			2010	VOTES 100,513	% 38.01%
2015 NAME	VOTES	%	2010 NAME		, -
2015 NAME Mahinda Rajapaksha	VOTES 158,880	% 51.41%	2010 NAME Sarath Fonseka	100,513	38.01%
2015 NAME Mahinda Rajapaksha Maithripala Sirisena	VOTES 158,880 145,928	% 51.41% 47.22%	2010 NAME Sarath Fonseka Mahinda Rajapaksha	100,513 157,953	38.01% 59.74%
2015 NAME Mahinda Rajapaksha Maithripala Sirisena Rejected Votes	VOTES 158,880 145,928 3,653	% 51.41% 47.22% 1.17%	2010 NAME Sarath Fonseka Mahinda Rajapaksha Rejected Votes	100,513 157,953 2,666	38.01% 59.74% 1.00%
2015 NAME Mahinda Rajapaksha Maithripala Sirisena Rejected Votes Total Polled Regis.Electors	VOTES 158,880 145,928 3,653 312,675	% 51.41% 47.22% 1.17%	2010 NAME Sarath Fonseka Mahinda Rajapaksha Rejected Votes Total Polled	100,513 157,953 2,666 267,085	38.01% 59.74% 1.00%
2015 NAME Mahinda Rajapaksha Maithripala Sirisena Rejected Votes Total Polled	VOTES 158,880 145,928 3,653 312,675	% 51.41% 47.22% 1.17%	2010 NAME Sarath Fonseka Mahinda Rajapaksha Rejected Votes Total Polled	100,513 157,953 2,666 267,085	38.01% 59.74% 1.00%

ARA-EL		
$\Delta \bowtie \Delta = \square$		

2015			2010		
NAME	VOTES	%	NAME	VOTES	%
Maithripala Sirisena	272,605	63.88%	Sarath Fonseka	180,604	52.14%
Mahinda Rajapaksha	145,339	34.06%	Mahinda Rajapaksha	151,604	43.77%
Rejected Votes	7,329	1.69%	Rejected Votes	6,462	1.83%
Total Polled	434,095	81.27%	Total Polled	352,844	77.19%
Regis.Electors	534,150		Regis.Electors	457,137	
Postal Votes					
Maithripala Sirisena	6,699	52.37%	Sarath Fonseka	3,067	33.29%
Mahinda Rajapaksha	6,057	47.35%	Mahinda Rajapaksha	6,098	66.18%

\sim \wedge 1			CT	D	CT
GAI	44	וע	3 1		U I

2015			2010		
NAME	VOTES	%	NAME	VOTES	%
Mahinda Rajapaksha	377,126	55.64%	Sarath Fonseka	211,633	34.83%
Maithripala Sirisena	293,994	43.37%	Mahinda Rajapaksha	386,971	63.69%
Rejected Votes	6516	0.95%	Rejected Votes	3,765	0.62%
Total Polled	684,327	83.49%	Total Polled	611,386	80.25%
Regis.Electors	819,666		Regis.Electors	761,815	
Postal Votes					
Maithripala Sirisena	13,879	46.06%	Sarath Fonseka	7,905	33.46%
Mahinda Rajapaksha	16,116	53.49%	Mahinda Rajapaksha	15,640	66.19%

MATARA DISTRICT

2015			2010		
NAME	VOTES	%	NAME	VOTES	%
Mahinda Rajapaksha	297,823	57.81%	Sarath Fonseka	148,510	32.86%
Maithripala Sirisena	212,435	41.24%	Mahinda Rajapaksha	296,155	65.53%
Rejected Votes	4,891	0.94%	Rejected Votes	3,025	0.66%
Total Polled	520,041	83.36%	Total Polled	454,954	78.60%
Regis.Electors	623,818		Regis.Electors	578,858	
Postal Votes					
Maithripala Sirisena	10,382	43.71%	Sarath Fonseka	5,159	32.98%
Mahinda Rajapaksha	13,270	55.87%	Mahinda Rajapaksha	10,425	66.65%

HAMBANTOTA DISTRICT

2015			2010		
NAME	VOTES	%	NAME	VOTES	%
Mahinda Rajapaksha	243,295	63.02%	Sarath Fonseka	105,336	31.20%
Maithripala Sirisena	138,708	35.93%	Mahinda Rajapaksha	226,887	67.21%
Rejected Votes	3,351	0.86%	Rejected Votes	2,218	0.65%
Total Polled	389,427	84.13%	Total Polled	339,782	80.67%
Regis.Electors	462,911		Regis.Electors	421,186	
Postal Votes					
Maithripala Sirisena	5,620	35.18%	Sarath Fonseka	3,679	28.97%
Mahinda Rajapaksha	10,295	64.45%	Mahinda Rajapaksha	8,982	70.73%

JAFFNA DISTRICT

2015			2010		
NAME	VOTES	%	NAME	VOTES	%
Maithripala Sirisena	253,574	74.42%	Sarath Fonseka	113,877	63.84%
Mahinda Rajapaksha	74,454	21.85%	Mahinda Rajapaksha	44,154	24.75%
Rejected Votes	10,038	2.86%	Rejected Votes	6,763	3.56%
Total Polled	350,789	66.28%	Total Polled	185,132	25.66%
Regis.Electors	529,239		Regis.Electors	721,359	
Postal Votes					
Maithripala Sirisena	10,885	69.17%	Sarath Fonseka	3,173	71.95%
Mahinda Rajapaksha	4,607	29.27%	Mahinda Rajapaksha	892	20.23%





